

Gilliam County, Oregon

ANNUAL FINANCIAL REPORT

June 30, 2019



# **BOARD OF DIRECTORS**

June 30, 2019

# **BOARD MEMBERS**

<u>Name</u>	Zone	Term Expires
Jeff Schott, Chairperson	2 - Condon	June 30, 2021
Jim Doherty, Vice Chairperson	At large	June 30, 2019
Amy Derby	5 - Fossil	June 30, 2019
Greg Greenwood	4 - Sherman County	June 30, 2021
Kristen Neuberger	6 - Spray	June 30, 2021
Sarah Rucker	1 - Arlington	June 30, 2021

Board members receive mail at the District office address below.

# **ADMINISTRATION**

Kim Domenighini, Business Manager

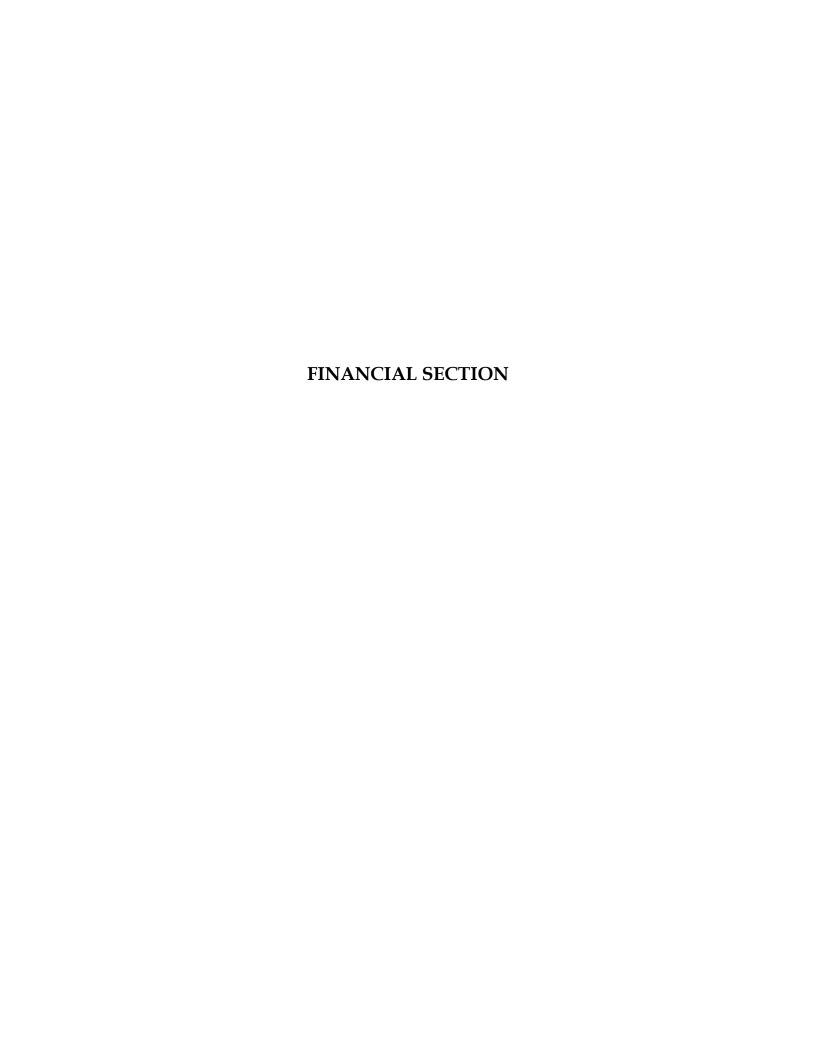
135 South Main Street PO Box 637 Condon, OR 97823

# TABLE OF CONTENTS

June 30, 2019

	Page
INTRODUCTORY SECTION	<u>Number</u>
Title Page	
District Officials	
Table of Contents	
FINANCIAL SECTION	
Independent Auditor's Report	1-3
Management's Discussion and Analysis	4-10
Basic Financial Statements	
Government-Wide Financial Statements	
Statement of Net Position	11
Statement of Activities	12
Fund Financial Statements	
Balance Sheet - Governmental Funds	13
Reconciliation of Total Governmental Fund Balances to Net Position	
of Governmental Activities	14
Statement of Revenues, Expenditures, and Changes in Fund Balances –	
Governmental Funds	15
Reconciliation of the Statement of Revenues, Expenditures, and Changes in	
Fund Balances of Governmental Funds to the Statement of Activities	16
Statement of Net Position - Proprietary Fund	17
Statement of Revenues, Expenditures, and Changes in Fund Net Position -	
Proprietary Fund	18
Statement of Cash Flows - Proprietary Fund	19
Notes to Basic Financial Statements	20-43
Required Supplementary Information	
Schedule of the District's Proportionate Share of the Net Pension Liability	44
Schedule of District Contributions	44
Schedule of Revenues, Expenditures, and Changes in Fund Balance -	
Budget and Actual –	
General Fund	45
Oregon Prekindergarten Fund	46
IDEA Fund	47
Other Supplementary Information - Combining and Individual Fund Statements	
and Schedules	
Combining Balance Sheet - Nonmajor Governmental Funds	48
Combining Statement of Revenues, Expenditures, and Changes in	
Fund Balances - Nonmajor Governmental Funds	49

	Page
	<u>Number</u>
Schedule of Revenues, Expenditures, and Changes in Fund Balances -	
Budget and Actual -	
Healthy Families Grant Fund	50
Cooperative Purchasing Fund	51
Systems Performance Review Fund	52
Debt Service Fund	53
Debt Reserve Fund	54
Internal Service Fund	55
OTHER FINANCIAL SCHEDULES	
Revenue Summary - All Funds	56
Expenditure Summary –	
General Fund	57
Special Revenue Funds	58
Debt Service Funds	59
Internal Service Funds	59
Schedule of Expenditures of Federal Awards	60
AUDIT COMMENTS AND DISCLOSURES REQUIRED BY FEDERAL AND STATE REGULATIONS	
Independent Auditor's Report Required by Oregon State Regulations	61-62
Supplemental Information Required by Oregon Department of Education	63
Report on Internal Control Over Financial Reporting and on Compliance and Other Matters Based on an Audit of Financial Statements Performed in Accordance with <i>Government Auditing Standards</i>	64-65
Schedule of Findings and Responses	66





# INDEPENDENT AUDITOR'S REPORT

Board of Directors PO Box 637 Condon, OR 97823

# **Report on the Financial Statements**

We have audited the accompanying financial statements of the governmental activities, each major fund, and the aggregate remaining fund information of North Central Education Service District, Gilliam County, Oregon as of and for the year ended June 30, 2019, and the related notes to the financial statements, which collectively comprise the District's basic financial statements as listed in the table of contents.

# Management's Responsibility for the Financial Statements

Management is responsible for the preparation and fair presentation of these financial statements in accordance with accounting principles generally accepted in the United States of America; this includes the design, implementation, and maintenance of internal control relevant to the preparation and fair presentation of financial statements that are free from material misstatement, whether due to fraud or error.

# **Auditor's Responsibility**

Our responsibility is to express opinions on these financial statements based on our audit. We conducted our audit in accordance with auditing standards generally accepted in the United States of America and the standards applicable to financial audits contained in *Government Auditing Standards* issued by the Comptroller General of the United States. Those standards require that we plan and perform the audit to obtain reasonable assurance about whether the financial statements are free of material misstatement.

An audit involves performing procedures to obtain audit evidence about the amounts and disclosures in the financial statements. The procedures selected depend on the auditor's judgment, including the assessment of the risks of material misstatement of the financial statements, whether due to fraud or error. In making those risk assessments, the auditor considers internal control relevant to the entity's preparation and fair presentation of the financial statements in order to design audit procedures that are appropriate in the circumstances, but not for the purpose of expressing an opinion on the effectiveness of the entity's internal control. Accordingly, we express no such opinion. An audit also includes evaluating the appropriateness of accounting policies used and the reasonableness of significant accounting estimates made by management, as well as evaluating the overall presentation of the financial statements.

We believe that the audit evidence we have obtained is sufficient and appropriate to provide a basis for our opinions.

# **Basis for Modified Opinion**

Management has not obtained an actuarial valuation for the District's post-employment benefit obligations. Accounting principles generally accepted in the United States of America require that actuarially determined annual required contributions related to post-employment benefits, attributable to employee services already rendered, be recorded as expenses as employees earn the benefits, which, if not funded, would increase the liabilities, reduce the net position, and change the expenses of the governmental activities. The amount by which this departure would affect net position, liabilities, and expenses of the government-wide financial statements is not reasonable determinable.

# **Modified Opinion**

In our opinion, based on our audit and the report of other auditors, except for the effects of the matter described in the "Basis for Modified Opinion" paragraph, the basic financial statements referred to above present fairly, in all material respects, the respective financial position of the governmental activities, the discretely presented component unit, each major fund, and the aggregate remaining fund information of North Central Education Service District, Gilliam County, Oregon as of June 30, 2019, and the respective changes in financial position for the year then ended in accordance with accounting principles generally accepted in the United States of America

# **Emphasis of Matter - Change in Accounting Principle**

As described in the notes to the financial statements, in the year ended June 30, 2019, the District adopted new accounting guidance: GASB Statement No. 88, *Certain Disclosures Related to Debt, Including Borrowing and Direct Placements*. Our opinions are not modified with respect to this matter.

# **Other Matters**

# Required Supplementary Information

Accounting principles generally accepted in the United States of America require that the management's discussion and analysis, the schedules of the District's proportionate share of the net pension liability and District contributions, and the budgetary comparison information on pages 4 through 10, and 44 through 47, respectively, be presented to supplement the basic financial statements. Such information, although not a part of the basic financial statements, is required by the Governmental Accounting Standards Board, who considers it to be an essential part of financial reporting for placing the basic financial statements in an appropriate operational, economic, or historical context. We have applied certain limited procedures to the management's discussion and analysis and the schedules of the District's proportionate share of the net pension liability and District contributions in accordance with auditing standards generally accepted in the United States of America, which consisted of inquiries of management about the methods of preparing the information and comparing the information for consistency with management's responses to our inquiries, the basic financial statements, and other knowledge we obtained during our audit of the basic financial statements. The budgetary comparison information has been subjected in the auditing procedures applied in the audit of the basic financial statements and certain additional procedures, including comparing and reconciling such information directly to the underlying accounting and other records used to prepare the financial statements or to the financial statements themselves, and other additional procedures in accordance with auditing standards generally accepted in the United States of America and, in our opinion, is fairly stated in all material respects in relation to the basic financial statements taken as a whole. We do not express an opinion or provide any assurance on the management's discussion and analysis or the schedules of the District's proportionate share of the net pension liability and District contributions because the limited procedures do not provide us with sufficient evidence to express an opinion or provide any assurance.

# Other Information

Our audit was conducted for the purpose of forming opinions on the financial statements that collectively comprise North Central Education Service District's basic financial statements as a whole.

The combining and individual fund schedules, and other schedules are presented for purposes of additional analysis and are not a required part of the basic financial statements. The aforementioned information is the responsibility of management, and was derived from and relates directly to the underlying accounting and other records used to prepare the financial statements. The information has been subjected to the auditing procedures applied in the audit of the financial statements and certain additional procedures, including comparing and reconciling such information directly to the underlying accounting and other records used to prepare the financial statements or to the financial statements themselves, and other additional procedures in accordance with auditing standards generally accepted in the United States of America. In our opinion, the information is fairly stated in all material respects in relation to the basic financial statements taken as a whole.

The supplemental information required by the Oregon Department of Education and the schedule of expenditures of federal awards have not been subjected to the auditing procedures applied in the audit of the basic financial statements and, accordingly, we do not express and opinion or provide any assurance on them.

# Other Reporting Required by Government Auditing Standards

In accordance with *Government Auditing Standards*, we have also issued our report dated December 10, 2019 on our consideration of the District's internal control over financial reporting and our tests of its compliance with certain provisions of laws, regulations, contracts and grant agreements, and other matters. The purpose of that report is to describe the scope of our testing of internal control over financial reporting and compliance and the results of that testing, and not to provide an opinion on the internal control over financial reporting or on compliance. That report is an integral part of an audit performed in accordance with *Government Auditing Standards* in considering North Central Education Service District's internal control over financial reporting and compliance.

# Report on Other Legal and Regulatory Requirements

In accordance with Minimum Standards for Audits of Oregon Municipal Corporations, we have also issued our report dated December 10, 2019 on our tests of the District's compliance with certain provisions of laws and regulations specified in Oregon Administrative Rules. The purpose of that report is to describe the scope of our testing of compliance and the results of that testing and not to provide an opinion on compliance.

Accuity, LLC

Glen O. Kearns, CPA

Albany, Oregon December 10, 2019

# MANAGEMENT'S DISCUSSION AND ANALYSIS

# MANAGEMENT'S DISCUSSION AND ANALYSIS

# INTRODUCTION

As management of North Central Education Service District, Gilliam County, Oregon, we offer readers this narrative overview and analysis of the financial activities of the District for the fiscal year ended June 30, 2019. It should be read in conjunction with the District's financial statements, which follow this section.

# FINANCIAL HIGHLIGHTS

- At June 30, 2019, total net position of North Central Education Service District amounted to \$911,037. Of this amount, \$807,589 was invested in capital assets, net any related debt. The remaining balance included \$57,920 restricted for various purposes, and \$45,528 of unrestricted net position.
- At June 30, 2019, the District's governmental funds reported combined ending fund balances of \$920,471.

# OVERVIEW OF THE FINANCIAL STATEMENTS

This discussion and analysis is intended to serve as an introduction to North Central Education Service District's basic financial statements. The District's basic financial statements are comprised of three components: (1) government-wide financial statements, (2) fund financial statements, and (3) notes to the financial statements. This report also contains other supplementary information in addition to the basic financial statements themselves.

# **Government-Wide Financial Statements**

The government-wide financial statements are designed to provide readers with a broad overview of the District's finances in a manner similar to a private-sector business.

The statement of net position presents information on all of the District's assets, liabilities, and deferred inflows/outflows of resources, with the difference reported as net position. Over time, increases or decreases in net position may serve as a useful indicator of whether the financial position of the District is improving or deteriorating.

The statement of activities presents information showing how the District's net position changed during the most recent fiscal year. All changes in net position are reported as soon as the underlying event giving rise to the change occurs, regardless of the timing of related cash flows. Thus, revenues and expenses are reported in this statement for some items that will only result in cash flows in future fiscal periods (e.g., uncollected taxes and earned but unused vacation leave).

Both of the government-wide financial statements present functions of the District that are principally supported by taxes and intergovernmental revenues (governmental activities).

# MANAGEMENT'S DISCUSSION AND ANALYSIS

The governmental activities of the District include revenues and expenditures associated with the purchase, construction, and major repair of governmental capital assets.

The government-wide financial statements can be found on pages 11 through 12 of this report.

# **Fund Financial Statements**

The fund financial statements are designed to demonstrate compliance with finance-related legal requirements overseeing the use of fund accounting. A fund is a grouping of related accounts that is used to maintain control over resources that have been segregated for specific activities and objectives.

All the funds of North Central Education Service District can be divided into two categories: governmental and proprietary funds.

# **□** Governmental Funds

Governmental funds are used to account for essentially the same functions reported as governmental activities in the government-wide financial statements; however, unlike the government-wide financial statements, governmental fund financial statements focus on near-term inflows and outflows of spendable resources, as well as on balances of spendable resources at the end of the fiscal year. Such information may be useful in evaluating the District's near-term financing requirements.

Because the focus of governmental funds is narrower than that of the government-wide financial statements, it is useful to compare the information presented for governmental funds with similar information presented for governmental activities in the government-wide financial statements. By doing so, readers may better understand the long-term impact of the District's near-term financing decisions. Both the governmental funds balance sheet and the governmental funds statement of revenues, expenditures, and changes in fund balances provide a reconciliation to facilitate this comparison between governmental funds and governmental activities.

The District maintains eight individual governmental funds. Information is presented separately in the governmental funds balance sheet and the governmental funds statement of revenues, expenditures, and changes in fund balances for the General, Oregon Prekindergarten Program, and IDEA Funds, all of which are considered to be major governmental funds.

North Central Education Service District adopts an annual appropriated budget for all of its governmental funds. A budgetary comparison statement has been provided for each fund individually to demonstrate compliance with their respective budgets.

The basic governmental fund financial statements can be found on pages 13 through 16 of this report.

# MANAGEMENT'S DISCUSSION AND ANALYSIS

# □ Proprietary Funds

North Central Education Service District maintains one type of proprietary fund. Internal service funds are accounting devices used to accumulate and allocate costs internally among the District's various functions. North Central Education Service District uses an internal service fund to account for and service unemployment claims. Because these services predominantly benefit governmental rather than business-type functions, they have been included with governmental activities in the government-wide statements.

Proprietary fund statements provide the same type of information as the government-wide statements, only in more detail. The proprietary fund financial statements provide information for the Internal Service Fund, which is considered to be a major fund.

The basic proprietary fund financial statements can be found on pages 17 through 19 of this report.

# **Notes to the Financial Statements**

The notes provide additional information that is necessary to acquire a full understanding of the data provided in the government-wide and fund financial statements. The notes to the basic financial statements can be found on pages 20 through 43 of this report.

# Other Information

In addition to the basic financial statements and accompanying notes, this report also provides certain required supplementary information, which includes the schedules of the District's proportionate share of the net pension liability and District contributions, as well as the budgetary comparison information for the General, Oregon Prekindergarten Program, and IDEA Funds. This required supplementary information can be found on pages 44 through 47 of this report.

Individual fund schedules can be found immediately following the required supplementary information on pages 48 through 55 of this report.

# **GOVERNMENT-WIDE FINANCIAL ANALYSIS**

As noted earlier, net position may serve over time as a useful indicator of the District's financial position. At June 30, 2019, the District's assets and deferred outflows of resources exceeded liabilities and deferred inflows of resources by \$911,037.

A large portion of the District's net position (89%) reflects its investment in capital assets (e.g., land, buildings, and equipment), net of related debt. The District uses these capital assets for supporting services; consequently, these assets are not available for future spending.

# MANAGEMENT'S DISCUSSION AND ANALYSIS

Although the District's investment in capital assets is reported net of related debt, it should be noted that the resources needed to repay this debt must be provided from other sources since the capital assets themselves cannot be used to liquidate these liabilities.

# **District's Net Position**

At the end of the current fiscal year, the District was able to report positive balances in all categories of net position. Net position of the District decreased by \$46,465 during the current fiscal year.

Condensed statement of net position information is shown below.

# **Condensed Statement of Net Position**

	Government	<b>Governmental Activities</b>					
	2019	2018					
Assets							
Current and other assets	\$ 1,221,742	\$ 1,265,259					
Restricted assets	50,205	48,459					
Net capital assets	1,407,855	1,400,176					
Total assets	2,679,802	2,713,894					
Deferred outflows of resources	491,655	445,625					
Liabilities							
Current liabilities	103,316	114,546					
Noncurrent liabilities	1,809,538	1,737,554					
Total liabilities	1,912,854	1,852,100					
Deferred inflows of resources	347,566	349,917					
Net position							
Net investment in capital assets	807,589	786,538					
Restricted for various purposes	57,920	61,123					
Unrestricted	45,528	109,841					
Total net position	\$ 911,037	\$ 957,502					

# **District's Changes in Net Position**

The condensed statement of activities information shown on the following page explains changes in net position.

# MANAGEMENT'S DISCUSSION AND ANALYSIS

# **Changes in Net Position**

	Governmental Activities					
	2019	2018				
Program revenues						
Regular programs	\$ 259,778	\$ 267,778				
Special programs	524,398	401,160				
Total program revenues	784,176	668,938				
General revenues						
Property taxes - general	2,638,093	2,591,974				
Excise taxes	104,345	105,669				
Investment earnings	34,723	20,417				
Miscellaneous	2,906	21,888				
Total general revenues	2,780,067	2,739,948				
Total revenues	3,564,243	3,408,886				
Program expenses						
Regular programs	222,269	191,616				
Special programs	921,322	847,973				
Students	8,445	7,610				
Instructional staff	96,317	151,480				
General administrative	156,279	141,698				
Business services	255,483	276,666				
Central support services	248,823	240,346				
Interest expense	26,079	26,204				
Distributions to local school districts	1,634,274	1,394,922				
Unallocated depreciation	41,417	40,633				
Total program expenses	3,610,708	3,319,148				
Change in net position	(46,465)	90,738				
Net position - beginning of year	957,502	866,764				
Net position - end of year	\$ 911,037	\$ 957,502				

# MANAGEMENT'S DISCUSSION AND ANALYSIS

# Revenues

Since the District's mission is to provide support services to individual school districts serving birth through twelfth grade students within its boundaries, the District may not charge for its core services. As expected, general revenues provide 78% of the funding required for governmental programs. Property and excise taxes combined for 98.65% of general revenues and 77% of total revenues.

Operating grants and contributions represent 15% of total revenues. Charges for services make up 7% of total revenues and are composed of the following, for which it is appropriate that the District charge tuition or fees.

•	Services provided other agencies	\$ 195,632
•	Rentals	 64,146
	Total charges for services	\$ 259,778

# **Expenses**

Expenses related to governmental activities are presented in several broad functional categories. Costs of direct classroom instruction activities account for 32% of the total expenses of \$3,610,708. In addition, 21% represents supporting services related to students, instructional staff, and school administration, and 45% represents distributions to other local governments.

# Financial Analysis of the District's Funds

As noted earlier, the District uses fund accounting to ensure and demonstrate compliance with finance-related legal requirements.

# **Governmental Funds**

The focus of the District's governmental funds is to provide information on near-term inflows, outflows, and balances of expendable resources. Such information is useful in assessing the District's financing requirements. In particular, unassigned fund balance may serve as a useful measurement of the District's net resources available for spending at the end of the fiscal year.

At the end of the current fiscal year, the District's governmental funds reported combined fund balances of \$920,471. Of this amount, \$8,328 was nonspendable, \$57,920 was restricted various purposes. The remaining balance of \$854,223 constitutes unassigned fund balance, which is available for spending at the District's discretion. The General Fund is the chief operating fund of the District. At the end of the current fiscal year, total fund balance of the General Fund was \$862,551, of which \$854,223 constitutes unassigned fund balance.

# MANAGEMENT'S DISCUSSION AND ANALYSIS

# **Budgetary Highlights**

Budget amounts shown in the financial statements reflect the original budget amounts and one supplemental budget.

# **Capital Assets**

The District's investment in capital assets for its governmental activities as of June 30, 2019 amounted to \$1,407,855, net of accumulated depreciation. This investment in capital assets includes land, buildings and improvements, equipment, and vehicles. The total depreciation expense related to the District's investment in capital assets for the current fiscal year was \$41,417.

Additional information on the District's capital assets can be found on page 32.

# **Long-Term Debt**

At the end of the current fiscal year, the District had \$600,266 total debt outstanding, which consists of two revenue installment bonds. The District's total debt decreased by \$13,372 during the current fiscal year. This decrease was due to debt payments made during the year.

Additional information on the District's long-term debt can be found on pages 33 through 34 of this report.

# Key Economic Factors and Budget Information for the Future

At the time these financial statements were prepared and audited, the District was aware of the following circumstances that could affect its future financial health:

- Service levels were held consistent for the upcoming budget years, while working with our component districts to increase funding where needed, while working within the constraints of our General Services Grant.
- Costs have been reduced in every way possible to balance the 2019-2020 budget.

All of these factors were considered in preparing the District's budget for the 2019-2020 fiscal year.

The ending unassigned General Fund balance of \$854,223 will be available for program resources in the 2019-2020 fiscal year.

# **Requests for Information**

This financial report is designed to provide a general overview of the District's finances for all those with an interest. Questions concerning any of the information provided in this report or requests for additional information should be addressed to the Business Manager at the following address: PO Box 637, Condon, Oregon 97823.

# **BASIC FINANCIAL STATEMENTS**

# STATEMENT OF NET POSITION

June 30, 2019

	ernmental ctivities
ASSETS	
Current assets Cash and cash equivalents Cash with agent Property taxes receivable	\$ 943,495 16,335 131,262
Other receivables	122,322
Prepaid expenses	 8,328
Total current assets	 1,221,742
Restricted assets  Cash and cash equivalents	50,205
Capital assets not being depreciated Capital assets being depreciated, net	 50,000 1,357,855
Total noncurrent assets	 1,407,855
Total assets	 2,679,802
DEFERRED OUTFLOWS OF RESOURCES	 491,655
LIABILITIES	
Current liabilities	(O <b>227</b>
Accounts payable	69,227
Accrued interest payable Bonds payable, current portion	20,149 13,940
Total current liabilities	 103,316
Noncurrent liabilities Net pension liability	1,223,212
Bonds payable, less current portion	 586,326
Total liabilities	 1,912,854
DEFERRED INFLOWS OF RESOURCES	 347,566
NET POSITION	
Net investment in capital assets	807,589
Restricted for various purposes	57,920
Unrestricted	 45,528
Total net position	\$ 911,037

# STATEMENT OF ACTIVITIES

For the Year Ended June 30, 2019

				F	Re <sup>r</sup>	t (Expense) venue and hanges in et Position			
						perating	Capital		
Europhians/Drograms	Т	lumanaa		arges for Services		rants and ntributions	Grants and Contributions		vernmental Activities
Functions/Programs		Expenses		bervices	Coi	itributions	Contributions		Activities
Governmental activities									
Instruction	ф	222 242	ф	250 550	ф		d.	ф	27 500
Regular programs	\$	222,269	\$	259,778	\$	-	\$ -	\$	37,509
Special programs		921,322		-		524,398	-		(396,924)
Support Services		0.445							(0.445)
Students		8,445		-		-	-		(8,445)
Instructional staff		96,317		-		-	-		(96,317)
General administrative		156,279							(156,279)
Business services		255,483							(255,483)
Central support services		248,823		-		-	-		(248,823)
Interest expense Distributions to local		26,079					(26,079)		
school districts		1 (24 274							(1 (24 274)
		1,634,274							(1,634,274)
Unallocated depreciation		41,417		<u>-</u>		<u>-</u>			(41,417)
Total governmental activities	\$	3,610,708	\$	259,778	\$	524,398	\$ -		(2,826,532)
	Ger	neral revent	ıes						
	P	roperty tax	es - g	eneral					2,638,093
	$\mathbf{E}$	xcise taxes							104,345
		nvestment e		ngs					34,723
	N	Iiscellaneou	18						2,906
Total general revenues									2,780,067
Change in net position									(46,465)
	Net	t position - 1	begin	ning					957,502
	Net	t position - e	endir	ng				\$	911,037

# BALANCE SHEET

# GOVERNMENTAL FUNDS

June 30, 2019

	Special Revenue									
	Oregon						N	onmajor	Total	
		General	Preki	Prekindergarten		IDEA		ernmental	Governmental	
		Fund	Prog	ram Fund		Fund		Funds		Funds
ASSETS										
Cash and cash equivalents	\$	792,508	\$	-	\$	-	\$	50,205	\$	842,713
Cash with agent		16,335		-		-		-		16,335
Property taxes receivable		131,262		-		-		-		131,262
Other receivables		21,145		58,529		30,848		11,800		122,322
Interfund receivable		85,962		-		_		-		85,962
Prepaid expenses		8,328		<u>-</u>		<del>-</del>				8,328
Total assets	\$	1,055,540	\$	58,529	\$	30,848	\$	62,005	\$	1,206,922
LIABILITIES, DEFERRED										
INFLOWS OF RESOURCES,										
AND FUND BALANCES										
Liabilities										
Accounts payable	\$	61,727	\$	7,500	\$	-	\$	-	\$	69,227
Interfund payable				51,029		30,848		4,085		85,962
Total liabilities		61,727		58,529		30,848		4,085		155,189
Deferred inflows of resources										
Unearned revenue -										
property taxes		131,262						<u>-</u>	_	131,262
Fund balances										
Nonspendable		8,328		-		-		-		8,328
Restricted		-		-		-		57,920		57,920
Unassigned		854,223		<u>-</u>						854,223
Total fund balances		862,551		<u>-</u>				57,920		920,471
Total liabilities, deferred										
inflows of resources,		4.0== = : :		<b>=</b> 0 ====	4		4	, <u>,</u>	_	
and fund balances	\$	1,055,540	\$	58,529	\$	30,848	\$	62,005	\$	1,206,922

# RECONCILIATION OF TOTAL GOVERNMENTAL FUND BALANCES TO NET POSITION OF GOVERNMENTAL ACTIVITIES

June 30, 2019

Total fund balances		\$ 920,471
Noncurrent assets used in governmental activities are not financial resources and are therefore not reported in the governmental funds:  Capital assets  Accumulated depreciation	2,110,659 (702,804)	1,407,855
Property tax revenue is recognized in the net position of governmental activities when the taxes are levied; however, in the governmental fund statements, it is recognized when available to be used for current year operations. Taxes not collected within 15 days of year-end are not considered available to pay for current year operations and are therefore not reported as revenue in the governmental funds.		131,262
The internal service fund is used by management to charge the costs of unemployment insurance premiums, PERS reserve savings, and retirement benefits to individual funds. The assets and liabilities of the internal service fund are included in governmental activities in the statement of net position.		150,987
Amounts relating to the District's proportionate share of net pension liability for the Oregon Public Employees Retirement System (PERS) are not reported in governmental fund statements. In the governmental fund statements, pension expense is recognized when due. The amounts consist of:	401 655	
Deferred outflows of resources relating to pension expense Deferred inflows of resources relating to the return on pension assets Net pension asset (liability)	491,655 (347,566) (1,223,212)	(1,079,123)
Long-term liabilities not payable in the current year are not reported as governmental fund liabilities. Interest on long-term debt is not accrued in the governmental funds, but rather, is recognized as an expenditure when due. These liabilities consist of:		
Accrued interest payable Bonds payable and premiums	(20,149) (600,266)	 (620,415)
Net position of governmental activities		\$ 911,037

# STATEMENT OF REVENUES, EXPENDITURES, AND CHANGES IN FUND BALANCES

# GOVERNMENTAL FUNDS

For the Year Ended June 30, 2019

	Special Revenue									
			Oregon					onmajor		Total
		General		indergarten		IDEA		ernmental	Governmental	
		Fund	Prog	gram Fund		Fund	Funds		Funds	
REVENUES										
Local revenue										
Property taxes	\$	2,692,504	\$	-	\$	-	\$	-	\$	2,692,504
Other		178,988		-		-		118,419		297,407
Intermediate revenue		104,345		-		-				104,345
State revenue		2,098		196,688		-		51,115		249,901
Federal revenue				<u>-</u>		268,980		5,517		274,497
Total revenues		2,977,935		196,688		268,980		175,051		3,618,654
EXPENDITURES										
Current										
Instruction		856,112		204,188		10,150		46,818		1,117,268
Support services		677,386		-		-		123,936		801,322
Capital outlay		-		_		-		-		-
Debt service								39,451		39,451
Total expenditures		1,533,498		204,188		10,150		210,205		1,958,041
Excess (deficiency) of revenues										
over (under) expenditures		1,444,437		(7,500)		258,830		(35,154)		1,660,613
OTHER FINANCING SOURCES (USES)	١									
Transfers in		_		_		_		39,451		39,451
Transfers out		(39,451)		_		_		-		(39,451)
Distributions to local school districts		(1,375,444)				(258,830)		_		(1,634,274)
Total other financing sources (uses)		(1,414,895)				(258,830)		39,451		(1,634,274)
Net change in fund balances		29,542		(7,500)		-		4,297		26,339
Fund balances - beginning		833,009		7,500		<u>-</u>		53,623		894,132
Fund balances - ending	\$	862,551	\$		\$	<u>-</u>	\$	57,920	\$	920,471

# RECONCILIATION OF THE STATEMENT OF REVENUES, EXPENDITURES, AND CHANGES IN FUND BALANCES OF GOVERNMENTAL FUNDS TO THE STATEMENT OF ACTIVITIES

For the Year Ended June 30, 2019

Net change in fund balances		\$ 26,339
Amounts reported for governmental activities in the statement of activities are different because:		
Governmental funds report capital outlay as expenditures; however, in the statement of activities, the costs of these assets are allocated over their estimated useful lives and reported as depreciation expense.  Purchase of capital assets  Depreciation expense recorded in the current year	49,096 (41,417)	7,679
The internal service fund is used by management to charge the costs of unemployment insurance premiums, PERS reserve savings, and retirement benefits to individual funds		(1,901)
Long-term debt proceeds are reported as other financing sources in the governmental funds. In the statement of net position, however, issuing long-term debt increases liabilities. Similarly, repayment of principal is an expenditure in the governmental funds, but reduces the liability in the statement of net position.  Change in accrued interest  Debt principal paid	13,372	13,372
Property taxes that do not meet the measurable and available criteria are not recognized as revenue in the current year in the governmental funds. In the statement of activities, property taxes are recognized when levied.	20,012	(54,411)
Pension expense that does not meet the measurable and available criteria is not recognized as expense in the current year in the governmental funds. In the statement of activities, pension expense is recognized when determined to have been accrued.		
Pension expense		 (37,543)
Change in net position of governmental activities		\$ (46,465)

# STATEMENT OF NET POSITION

# PROPRIETARY FUND

June 30, 2019

	Governmental Activities Internal Service Fund	
ASSETS		
Current assets		
Cash and cash equivalents	\$	150,987
LIABILITIES		
NET POSITION		
Unrestricted		150,987
Total net position	\$	150,987

# STATEMENT OF REVENUES, EXPENSES, AND CHANGES IN FUND NET POSITION

# PROPRIETARY FUND

June 30, 2019

	Governmental Activities Internal Service Fund	
REVENUES	\$	-
EXPENSES		
Operating expenses		
Unemployment		1,901
Excess (deficiency) of revenues over (under) expenses		(1,901)
Total net position - beginning		152,888
Total net position - ending	\$	150,987

# STATEMENT OF CASH FLOWS

# PROPRIETARY FUND

June 30, 2019

	Governmental Activities		
		Internal Service Fund	
CASH FLOWS FROM OPERATING ACTIVITIES			
Payments to employees	\$	(1,901)	
Net increase (decrease) in cash and cash equivalents		(1,901)	
Cash and cash equivalents - beginning		152,888	
Cash and cash equivalents - ending	\$	150,987	

# NOTES TO BASIC FINANCIAL STATEMENTS

# NOTES TO BASIC FINANCIAL STATEMENTS

June 30, 2019

# I. SUMMARY OF SIGNIFICANT ACCOUNTING POLICIES

# A. Description of Government-Wide Financial Statements

The government-wide financial statements (i.e., the statement of net position and the statement of activities) report information on all of the activities of the District. Governmental Activities, which normally are supported by taxes, intergovernmental revenues, and other nonexchange transactions, are reported by the District.

# **B.** Reporting Entity

North Central Education Service District was organized in 1997 under the authority of Chapter 334, Oregon Revised Statutes. The District is a merging of the ESDs from Gilliam, Sherman, and Wheeler counties. The District is governed by a six-member board of directors.

# C. Basis of Presentation - Government-Wide Financial Statements

While separate government-wide and fund financial statements are presented, they are interrelated. The governmental activities column incorporates data from governmental funds and internal service funds. Separate financial statements are provided for governmental funds and proprietary funds.

As a general rule, the effect of interfund activity has been eliminated from the government-wide financial statements.

# D. Basis of Presentation - Fund Financial Statements

The fund financial statements provide information about the government's funds. Separate statements for each fund category – governmental and proprietary – are presented. The emphasis of fund financial statements is on the major governmental and enterprise funds, each displayed in a separate column. All remaining governmental and enterprise funds are aggregated and reported as nonmajor funds. Major governmental and enterprise funds are reported as separate columns in the fund financial statements.

The government reports the following major governmental funds:

<u>General Fund</u> – The General Fund is the District's primary operating fund. It accounts for all financial resources of the District except for those required to be accounted for in another fund. The primary sources of revenue are property taxes and other local revenues.

# NOTES TO BASIC FINANCIAL STATEMENTS

June 30, 2019

# Special Revenue Funds

*Oregon Prekindergarten Program Fund* – The Oregon Prekindergarten Program Fund accounts for the Oregon Head Start Prekindergarten Program grant monies. The primary source of revenue is intermediate revenue.

*IDEA Fund* – The IDEA Fund supports the allocation distributed to Oregon under the Individual with Disabilities Education Act (IDEA). The primary source of revenue is federal grants.

The District reports the following nonmajor governmental funds:

# Special Revenue Funds

Healthy Families Grant Fund - The Healthy Families Grant Fund is a home visiting program that utilizes best practice curriculum delivered within the home. The primary source of revenue is state revenue.

Cooperative Purchasing Fund - The Cooperative Purchasing Fund is used to account for technology purchases made for participating Districts. The primary source of revenue is reimbursements from those Districts for new equipment.

Systems Performance Review Fund - The Systems Performance Review Fund assists school districts with annual performance data collection and reporting for special education. The primary source of revenue is federal revenue.

# Debt Service Funds

*Debt Service Fund\_* – The Debt Service Fund services the USDA loan that was used to remodel the Bank Block Building. The primary source of revenue is transfers in.

Debt Reserve Fund – The Debt Reserve Fund accounts for the reserve required by the USDA loan for the Bank Block Building renovation. The primary source of revenue is transfers in. Additionally, the District reports the following fund types:

# Internal Service Fund

*Internal Service Fund* - The Internal Service Fund accounts for and services unemployment claims.

During the course of operations, the District has activity between funds for various purposes. Any residual balances outstanding at year end are reported as due from/to other funds and advances to/from other funds.

# NOTES TO BASIC FINANCIAL STATEMENTS

June 30, 2019

While these balances are reported in fund financial statements, certain eliminations are made in preparation of the government-wide financial statements. Balances between the funds included in governmental activities (i.e. the governmental and internal service funds) are eliminated so that only the net amount is included as internal balances in the governmental activities column.

Further, certain activity occurs during the year involving transfers of resources between funds. In fund financial statements these amounts are reported at gross amounts as transfers in/out. While reported in fund financial statements, certain eliminations are made in preparation of the government-wide financial statements. Transfers between the funds included in governmental activities are eliminated.

# E. Measurement Focus and Basis of Accounting

The accounting and financial reporting treatment is determined by the applicable measurement focus and basis of accounting. Measurement focus indicates the type of resources being measured such as current financial resources or economic resources. The basis of accounting indicates the timing of transactions or events for recognition in the financial statements.

The government-wide financial statements are reported using the economic resources measurement focus and the accrual basis of accounting. Revenues are recorded when earned and expenses are recorded when a liability is incurred, regardless of the timing of the related cash flows. Property taxes are recognized as revenue in the year in which they are levied. Grants and similar items are recognized as revenue as soon as all eligibility requirements imposed by the provider have been met.

The governmental fund financial statements are reported using the current financial resources measurement focus and the modified accrual basis of accounting. Revenues are recognized as soon as they are both measurable and available. Revenues are considered to be available when they are collectible within the current period or soon enough thereafter to pay liabilities of the current period. For this purpose, the government considers revenues to be available if they are collected within 15 days of the end of the current fiscal period. Expenditures are generally recorded when a liability is incurred, as under accrual accounting. However, debt service expenditures, as well as expenditures related to compensated absences, and claims and judgments, are recorded only when payment is due. General capital asset acquisitions are reported as expenditures in governmental funds. Issuance of long-term debt and acquisitions under capital leases are reported as other financing sources.

Property taxes, sales taxes, franchise taxes, licenses, and interest associated with the current fiscal period are all considered to be susceptible to accrual and so have been recognized as revenues of the current fiscal period. Entitlements are recorded as revenues when all eligibility requirements are met, including any time requirements, and the amount is received during the period or within the availability period for this revenue source (within 15 days of year end).

# NOTES TO BASIC FINANCIAL STATEMENTS

June 30, 2019

Expenditure-driven grants are recognized as revenue when the qualifying expenditures have been incurred and all other eligibility requirements have been met, and the amount is received during the period or within the availability period for this revenue source (within 15 days of year end). All other revenue items are considered to be measureable and available only when cash is received by the government.

The proprietary fund is reported using the economic resources measurement focus and the accrual basis of accounting.

The District did not implement the most current accounting guidance: GASB Statement No. 75, *Accounting and Financial Reporting for Postemployment Benefits Other than Pensions*, which is a GAAP departure. If the District reported in accordance with the most recent GASB pronouncements, reported results may differ from those currently presented.

# F. Budgetary Information

# 1. Budgetary Basis of Accounting

Annual budgets are adopted on the modified accrual basis of accounting. The District budgets all funds in accordance with the requirements of state law. Annual appropriated budgets are adopted for the general, special revenue, debt service, and internal service funds. All funds are budgeted on the modified accrual basis of accounting. The District begins its budgeting process by appointing budget committee members. The budget officer prepares a budget, which is reviewed by the budget committee. The budget is then published in proposed form and is presented at public hearings to obtain taxpayer comments and approval from the budget committee. The budget is legally adopted by the board of directors by resolution prior to the beginning of the District's fiscal year. The board resolution authorizing appropriations for each fund sets the level by which expenditures cannot legally exceed appropriations. Total instruction, support services, enterprise and community services, facilities acquisition and construction, contingencies, debt service, and interfund transfers are the levels of control established by the resolution. The detailed budget document, however, is required to contain more specific detailed information for the aforementioned expenditure categories and management may revise the detailed line item budgets within appropriation categories.

Unexpected additional resources may be added to the budget through the use of a supplemental budget and appropriation resolution. Supplemental budgets less than 10% of a fund's original budget may be adopted by the board of directors at a regular board meeting. A supplemental budget greater than 10% of a fund's original budget requires hearings before the public, publication in newspapers, and approval by the board of directors. Original and supplemental budgets may be modified by the use of appropriation transfers between the levels of control. Such transfers require approval by the board of directors.

# NOTES TO BASIC FINANCIAL STATEMENTS

June 30, 2019

During the year, there was one supplemental budget. The District does not use encumbrances and appropriations lapse at year-end.

Budget amounts shown in the financial statements reflect the original budget amounts and one approved appropriation change.

# G. Assets, Liabilities, Deferred Outflows/Inflows of Resources and Net Position/Fund Balance

# 1. Cash and Cash Equivalents

The government's cash and cash equivalents are considered to be cash on hand, demand deposits, and short-term investments with original maturities of three months or less from the date of acquisition.

# 2. Investments

State statutes authorize the government to invest in legally issued general obligations of the United States, the agencies and instrumentalities of the United States and the states of Oregon, Washington, Idaho, or California, certain interest-bearing bonds, time deposit open accounts, certificates of deposit, and savings accounts in banks, mutual savings banks, and savings and loan associations that maintain a head office or a branch in this state in the capacity of a bank, mutual savings bank, or savings and loan association, and share accounts and savings accounts in credit unions in the name of, or for the benefit of, a member of the credit union pursuant to a plan of deferred compensation.

# 3. Restricted Assets

Assets whose use is restricted for grant projects, debt service, or by other agreements are segregated on the statement of net position.

# 4. Interfund Receivables and Payables

During the course of operations, numerous transactions occur between individual funds that may result in amounts owed between funds. Those related to good and services type transactions are classified as "due to and from other funds." Short-term interfund loans are reported as "interfund receivables and payables."

Long-term interfund loans (noncurrent portion) are reported as "advances from and to other funds." Interfund receivables and payables between funds are eliminated in the statement of net position.

# NOTES TO BASIC FINANCIAL STATEMENTS

June 30, 2019

# 5. Capital Assets

Capital assets, which include property, plant, and equipment, are reported in the government-wide financial statements. Capital assets are defined by the government as assets with an initial, individual cost of more than \$5,000 and an estimated useful life in excess of one year. Such assets are recorded at historical cost or estimated historical cost where no historical records exist. Donated capital assets are recorded at their estimated fair value at the date of donation.

The costs of normal maintenance or repairs that do not add to the value of an asset or materially extend its life are charged to expenditures as incurred and are not capitalized. Major capital outlays for capital assets and improvements are capitalized as projects are completed.

Depreciation of capital assets are computed on the straight-line method over the following estimated useful lived:

<u>Assets</u>	<u>Years</u>
Equipment	5-15
Buildings and Improvements	7-60

# 6. Deferred Outflows/Inflows of Resources

In addition to assets, the statement of financial position will sometimes report a separate section for deferred outflows of resources. This separate financial statement element, deferred outflows of resources, represents a consumption of net position that applies to a future period and so will not be recognized as an outflow of resources (expense/expenditure) until that time.

In addition to liabilities, the statement of financial position will sometimes report a separate section for deferred inflows of resources. This separate financial statement elements, deferred inflows of resources, represents an acquisition of net position that applies to a future period and so will not be recognized as an inflow of resources (revenue) until that time. The District has one type of item, which arises only under a modified accrual basis of accounting that qualifies for reporting in this category.

Accordingly, unavailable revenue is reported only in the governmental funds balance sheet. The governmental funds report unavailable revenues from property taxes. This amount is deferred and recognized as an inflow of resources in the period that the amount becomes available.

# 7. Net Position Flow Assumption

Sometimes the government will fund outlays for a particular purpose from both restricted (e.g., restricted bond or grant proceeds) and unrestricted resources.

# NOTES TO BASIC FINANCIAL STATEMENTS

June 30, 2019

In order to calculate the amounts to report as restricted – net position and unrestricted – net position in the government-wide financial statements, a flow assumption must be made about the order in which the resources are considered to be applied. It is the government's policy to consider restricted – net position to have been depleted before unrestricted – net position is applied.

# 8. Fund Balance Flow Assumption

Sometimes the government will fund outlays for a particular purpose from both restricted and unrestricted resources (the total of committed, assigned, and unassigned, fund balance). In order to calculate the amounts to report as restricted, committed, assigned, and unassigned fund balance in the governmental fund financial statements, a flow assumption must be made about the order in which the resources are considered to be applied. It is the government's policy to consider restricted fund balance to have been depleted before using any of the components of unrestricted fund balance. Further, when the components of unrestricted fund balance can be used for the same purpose, committed fund balance is depleted first, followed by assigned fund balance. Unassigned fund balance is applied last.

# 9. Fund Balance Policies

Fund balance of governmental funds is reported in various categories based on the nature of any limitations requiring the use of resources for specific purposes. The government itself can establish limitations on the use of resources through either a commitment (committed fund balance) or an assignment (assigned fund balance).

The committed fund balance classification includes amounts that can be used only for the specific purposes determined by a formal action of the government's highest level of decision-making authority. The board of directors is the highest level of decision-making authority for the government that can, by adoption of a resolution prior to the end of the fiscal year, commit fund balance. Once adopted, the limitation imposed by the resolution remains in place until a similar action is taken (the adoption of another resolution) to remove or revise the limitation.

Amounts in the assigned fund balance classification are intended to be used by the government for specific purposes but do not meet the criteria to be classified as committed.

The board may also assign fund balance as it does when appropriating fund balance to cover a gap between estimated revenue and appropriations in the subsequent year's appropriated budget. Unlike commitments, assignments generally only exist temporarily. In other words, an additional action does not normally have to be taken for the removal of an assignment. Conversely, as discussed above, an additional action is essential to either remove or revise a commitment.

# NOTES TO BASIC FINANCIAL STATEMENTS

June 30, 2019

The District reports fund equity in accordance with GASB Statement No. 54, Fund Balance Reporting and Governmental Fund Type Definitions. The following classifications describe the relative strength of the spending constraints:

- Nonspendable fund balance amounts that are in nonspendable form (such as inventory) or are required to be maintained intact.
- Restricted fund balance amounts constrained to specific purposes by their providers (such as grantors, bondholders, and higher levels of government), through constitutional provisions, or by enabling legislation.
- Committed fund balance amounts constrained to specific purposes by the District itself, using its highest level of decision-making authority (i.e. board of directors). To be reported as committed, amounts cannot be used for any other purpose unless the District takes the same highest level action to remove or change the constraint.
- Assigned fund balance amounts that District intends to use for a specific purpose.
   Intent can be expressed by the board of directors or by an official or body to which the board delegates authority.
- Unassigned fund balance amounts that are available for any purpose. Positive amounts are reported only in the General Fund.

The District has not formally adopted a policy for commitment or assignment of unrestricted fund balance.

The District has not formally adopted a minimum fund balance policy.

# H. Use of Estimates

The preparation of financial statements in conformity with accounting principles generally accepted in the United States of America requires management to make estimates and assumptions that affect certain reported amounts and disclosures; accordingly, actual results could differ from those estimates.

# I. Revenues and Expenditures/Expenses

# 1. Program Revenues

Amounts reported as program revenues include 1) charges to customers or applicants who purchase, use, or directly benefit from goods, services, or privileges provided by a given function or segment and 2) grants and contributions (including special assessments) that are restricted to meeting the operational or capital requirements of a particular function or segment. All taxes, including those dedicated for specific purposes and other intentionally dedicated resources are reported as general revenues rather than as program revenues.

# NOTES TO BASIC FINANCIAL STATEMENTS

June 30, 2019

# 2. Property Taxes

Property taxes attach as an enforceable lien on real property and are levied as of July 1st. The tax levy is divided into two billings: the first billing (mailed on July 1) is an estimate of the current year's levy based on prior year's taxes; the second billing (mailed on January 1) reflects adjustments to the current year's actual levy. The billings are considered past due 15 days after the respective billing date, at which time the applicable property is subject to lien, and penalties and interest are assessed.

Under state law, county governments are responsible for extending authorized property tax levies, computing tax rates, billing and collecting all property taxes, and making periodic remittances of collection to entities levying taxes. Property taxes are levied and become a lien as of July 1 on property values assessed as of June 30. Property taxes are payable in three installments, which are due on November 15, February 15, and May 15.

Uncollected property taxes are shown as assets in the governmental funds. Property taxes collected within approximately 15 days of fiscal year-end are recognized as revenue, while the remaining are recorded as deferred inflows of resources because they are not deemed available to finance operations of the current period.

# 3. Pensions

For purposes of measuring the net pension liability, deferred outflows of resources and deferred inflows of resources related to pensions, and pension expense, information about the fiduciary net position of the Oregon Public Employees Retirement System (PERS) and additions to/deductions from PERS' fiduciary net position have been determined on the same basis as they are reported by PERS. For this purpose, benefit payments (including refunds of employee contributions) are recognized when due and payable in accordance with the benefit terms. Investments are reported at fair value.

# II. DETAILED NOTES ON ALL FUNDS AND ACCOUNT GROUPS

# A. Cash Deposits with Financial Institutions

North Central Education Service District maintains a cash and cash equivalents pool that is available for use by all funds. Each fund type's portion of this pool is displayed on the fund financial statements as cash and cash equivalents. Additionally, several funds held separate cash accounts. Interest earned on pooled cash and investments is allocated to participating funds based upon their combined cash and investment balances.

Investments, including amounts held in pooled cash and investments, are stated at fair value. In accordance with Governmental Accounting Standards Board (GASB) Statement No. 72, Fair Value Measurement and Application, investments with a remaining maturity of more than one year at the time of purchase are stated at fair value.

#### NOTES TO BASIC FINANCIAL STATEMENTS

June 30, 2019

The District participates in an external investment pool (State of Oregon Local Government Investment Pool). The Pool is not registered with the U.S. Securities and Exchange Commission as an investment company.

The State's investment policies are governed by the Oregon Revised Statutes (ORS) and the Oregon Investment Council (OIC). The State Treasurer is the investment officer for the OIC and is responsible for all funds in the State Treasury. These funds are invested exercising reasonable care, skill, and caution. Investments in the Pool are further governed by portfolio guidelines issued by the Oregon Short-Term Fund Board, which established diversification percentages and specifies the types and maturities of investments. The portion of the external investment pool which belongs to local government investment participants is reported in an Investment Trust Fund in the State's Comprehensive Annual Financial Report (CAFR).

A copy of the State's CAFR may be obtained at the Oregon State Treasury, 350 Winter St. N.E., Salem, Oregon 97310-0840.

### Fair Value Measurement

Fair value is defined as the price that would be received to sell an asset or price paid to transfer a liability in an orderly transaction between market participants at the measurement date. Observable inputs are developed based on market data obtained from sources independent of the reporting entity.

Unobservable inputs are developed based on the best information available about the assumptions market participants would use in pricing the asset. The classification of securities within the fair value hierarchy is based on the activity level in the market for the security type and the inputs used to determine their fair value, as follows:

- Level 1 Unadjusted quoted prices for identical investments in active markets.
- Level 2 Observable inputs other than quoted market prices; and,
- *Level 3* Unobservable inputs.

There were no transfers of assets or liabilities among the three levels of the fair value hierarchy for the year ended June 30, 2019.

Fair values of assets measured on a recurring basis at June 30, 2019 are as follows:

	]	Level 2
Investments		
Oregon Local Government Investment Pool	\$	824,427

#### NOTES TO BASIC FINANCIAL STATEMENTS

June 30, 2019

### Credit Risk

Oregon statutes authorize the District to invest in obligations of the U.S. Treasury and U.S. agencies, bankers' acceptances, repurchase agreements, commercial paper rated A-1 by Standard & Poor's Corporation or P-1 by Moody's Commercial Paper Record, and the Local Government Investment Pool. The District has not adopted a formal policy regarding credit risk; however, investments comply with state statutes.

#### Investments

As of June 30, 2019, the District had the following investments:

	Credit Quality				
	Rating	Maturities	Fa	ir Value	
Oregon Local Government Investment Pool	Unrated	-	\$	824,427	

#### Interest Rate Risk

The District does not have a formal policy that limits investment maturities as a means of managing its exposure to fair value losses arising from increases in interest rates.

### Concentration of Credit Risk

The District does not have a formal policy that places a limit on the amount that may be invested in any one insurer. 100 percent of the District's investments are in the Oregon Local Government Investment Pool.

### Custodial Credit Risk - Investments

This is the risk that, in the event of the failure of a counterparty, the District will not be able to recover the value of its investments that are in the possession of an outside party. The District does not have a policy that limits the amount of investments that can be held by counterparties.

### Custodial Credit Risk - Deposits

This is the risk that, in the event of a bank failure, the District's deposits may not be returned. All District deposits not covered by Federal Depository Insurance Corporation (FDIC) insurance are covered by the Public Funds Collateralization Program (PFCP) of the State of Oregon, organized in accordance with ORS 295.

#### NOTES TO BASIC FINANCIAL STATEMENTS

June 30, 2019

The PFCP is a shared liability structure for participating bank depositories. Barring any exceptions, a bank depository is required to pledge collateral valued at a minimum of 10% of their quarter-end public fund deposits if they are considered well capitalized, 25% of their quarter-end public fund deposits if they are considered adequately capitalized, or 110% of their quarter-end public fund deposits if they are considered undercapitalized or assigned to pledge 110% by the Office of the State Treasurer. In the event of a bank failure, the entire pool of collateral pledged by all qualified Oregon public funds bank depositories is available to repay deposits of public funds of government entities.

The District holds accounts at the Bank of Eastern Oregon, for which deposits are insured by the FDIC up to \$250,000. At June 30, 2019, the District had deposits of \$250,000 insured by the FDIC and \$88,099 collateralized by the PFCP.

# Deposits

The District's deposits and investments at June 30, 2019 are as follows:

Checking accounts	\$ 92,329
Money market account	76,944
Total investments	 824,427
Total cash and cash equivalents	\$ 993,700
Cash and investments by fund:	
Governmental activities - unrestricted	
General Fund	\$ 792,508
Internal service funds	 150,987
Sub-total unrestricted	 943,495
Governmental activities - restricted	
Nonmajor governmental funds	 50,205
Total cash and investments	\$ 993,700

### B. Restricted Cash

Restricted cash, noted above in nonmajor governmental funds, is for future payments of principal and interest on long-term debt and future expenditures of grant monies.

### NOTES TO BASIC FINANCIAL STATEMENTS

June 30, 2019

# C. Capital Assets

Capital asset activity for the year ended June 30, 2019 was as follows:

	В	eginning						Ending	
		Balance	Increases		Decreases		Balance		
Governmental activities									
Capital assets not being depreciated Land	\$	50,000	\$	<u>-</u>	\$		\$	50,000	
Capital assets being depreciated									
Buildings and improvements		1,710,685		-		-		1,710,685	
Equipment		300,878		49,096		<u>-</u>		349,974	
Total capital assets being depreciated		2,011,563		49,096				2,060,659	
Less accumulated depreciation for									
Buildings and improvements		(400,854)		(32,502)		-		(433,356)	
Equipment		(260,533)		(8,915)		<u>-</u>		(269,448)	
Total accumulated depreciation	_	(661,387)		(41,417)		<u>-</u>	_	(702,804)	
Total capital assets being depreciated, net		1,350,176		7,679				1,357,855	
Governmental activities capital assets, net	\$	1,400,176	\$	7,679	\$		\$	1,407,855	

Capital assets are reported on the statement of net position as follows:

	Capital Assets	Accumulated Depreciation	Net Capital Assets
Governmental activities			
Land	\$ 50,000	\$ -	\$ 50,000
Buildings and improvements	1,710,685	(433,356)	1,277,329
Equipment	349,974	(269,448)	80,526
Total capital assets	\$ 2,110,659	\$ (702,804)	\$ 1,407,855

Depreciation was not charged to specific functions or programs of the District. Capital assets of the District are for the use of the entire District and are therefore unallocated. Depreciation expense is recorded on the statement of activities as follows:

Governmental activities
Unallocated depreciation expense \$ 41,417

#### NOTES TO BASIC FINANCIAL STATEMENTS

June 30, 2019

### D. Interfund Transfers

Operating transfers are reflected as other financing sources (uses) in the governmental funds. Interfund transfers during the year consisted of:

	Tra	nsfers in:
	No	nmajor
	Gove	ernmental
	I	Funds
Transfers out:		
General Fund	\$	39,451

The primary purpose of the interfund transfer in was to provide funds for debt service payments.

### E. Long-Term Liabilities

### 1. Changes in Long-Term Liabilities

The following is a summary of long-term liabilities transactions for the year:

	Interest	Original	Beginning					Ending	Due	e Within
	Rate	Amount	Balance	Addi	tions	Red	uctions	Balance	Or	ne Year
Governmental activities										
Revenue Installment Bond #1	4.25%	\$ 400,000	\$ 326,152	\$	-	\$	6,265	\$ 319,887	\$	7,409
Revenue Installment Bond #2	4.25%	352,580	287,486				7,107	280,379		6,531
Total governmental activities		\$ 752,580	\$ 613,638	\$		\$	13,372	\$ 600,266	\$	13,940

### 2. Revenue Installment Bonds

The Revenue Installment Community Facilities Bonds were issued on September 18, 2003 in the total amount of \$752,580. Interest rates are fixed at 4.25%. Principal and interest payments are due annually on September 18. The proceeds were used by the District to finance the construction and rehabilitation project on the district office building, which is pledged as collateral. The Debt Service Fund has traditionally been used to liquidate debt related to the revenue installment bonds.

### 3. Debt Capacity

The District's legal annual debt limit (as defined by Oregon Revised Statutes 478.410) as of June 30, 2019 was approximately \$28,036,934. The District's legal debt service limit is 7.95% of the real market value of the property within the District and relates to general obligation debt.

# NOTES TO BASIC FINANCIAL STATEMENTS

June 30, 2019

# 4. Governmental Activity - Future Maturities of Long-Term Debt

Year Ending	Revenue Installment Bond #1						
June 30	Р	rincipal		Interest	Total		
				_			
2020	\$	7,409	\$	13,559	\$	20,968	
2021		7,724		13,244		20,968	
2022		8,052		12,916		20,968	
2023		8,394		12,574		20,968	
2024		8,751		12,217		20,968	
2025-2029		49,662		55,181		104,843	
2030-2034		61,151		43,693		104,844	
2035-2039		75,297		29,545		104,842	
2040-2044		93,447		12,125		105,572	
			-				
	\$	319,887	\$	205,054	\$	524,941	

Year Ending	Revenue Installment Bond #2						
June 30	Р	Principal		Interest	Total		
				<u> </u>			
2020	\$	6,531	\$	11,952	\$	18,483	
2021		6,808		11,674		18,482	
2022		7,098		11,385		18,483	
2023		7,399		11,083		18,482	
2024		7,714		10,769		18,483	
2025-2029		43,776		48,638		92,414	
2030-2034		53,902		38,513		92,415	
2035-2039		66,372		26,041		92,413	
2040-2044		80,779		10,687		91,466	
	\$	280,379	\$	180,742	\$	461,121	

# 5. Governmental Activity - Interest Expense

In relation to governmental activities, interest expense was not charged to specific functions or programs of the District. Interest expense is recorded on the statement of activities as follows:

Governmental activities	
Debt service	\$ 26,079

#### NOTES TO BASIC FINANCIAL STATEMENTS

June 30, 2019

### F. Constraints on Fund Balances

Constraints on fund balances reported on the balance sheet are as follows:

			No	nmajor		Total
	(	General	Gove	ernmental	Gov	ernmental
		Fund	Funds		Funds	
Fund balances:						
Nonspendable - prepaid expenses	\$	8,328	\$	-	\$	8,328
Restricted for:						
Grant programs		-		18,433		18,433
Debt service		-		39,487		39,487
Unassigned		854,223		-		854,223
Total fund balances	\$	862,551	\$	57,920	\$	920,471

#### III. OTHER INFORMATION

### A. Risk Management

The District is exposed to various risks of loss related to torts; theft of, damage to, and destruction of assets; errors and omissions; and natural disasters for which the District carries commercial insurance. There was no significant reduction in insurance coverage from the previous year. There were no insurance settlements exceeding insurance coverage in any of the past three years.

#### **B.** Retirement Plans

### 1. Oregon Public Employees Retirement System

General Information about the Pension Plan

### Name of Pension Plan

The Oregon Public Employees Retirement System (PERS) consists of a single cost-sharing multiple-employer defined benefit plan.

### Description of Benefit Terms

Plan Benefits - PERS Pension (Chapter 238)

Plan benefits of the System are established by the legislature pursuant to Oregon Revised Statute (ORS) Chapters 238 and 238A

PERS Pension

The ORS Chapter 238 Defined Benefit Pension Plan is closed to new members hired on or after August 29, 2003.

### NOTES TO BASIC FINANCIAL STATEMENTS

June 30, 2019

### Pension Benefits

The PERS retirement allowance is payable monthly for life. It may be selected from 13 retirement benefit options. These options include survivorship benefits and lump-sum refunds. The basic benefit is based on years of service and final average salary. A percentage (2.0 percent for police and fire employees, 1.67 percent for general service employees) is multiplied by the number of years of service and the final average salary. Benefits may also be calculated under either a formula plus annuity (for members who were contributing before August 21, 1981) or a money match computation if a greater benefit results.

### Death Benefits

Upon the death of a non-retired member, the beneficiary receives a lump-sum refund of the member's account balance (accumulated contributions and interest). In addition, the beneficiary will receive a lump-sum payment from employer funds equal to the account balance, provided one or more of the following conditions are met:

- Member was employed by a PERS employer at the time of death
- Member died within 120 days after termination of PERS-covered employment
- Member died as a result of injury sustained while employed in a PERS-covered job, or
- Member was on an official leave of absence from a PERS-covered job at the time of death

### Disability Benefits

A member with 10 or more years of creditable service who becomes disabled from other than duty-connected causes may receive a non-duty disability benefit. A disability resulting from a job-incurred injury or illness qualifies a member (including PERS judge members) for disability benefits regardless of the length of PERS-covered service. Upon qualifying for a either a non-duty or duty disability, service time is computed to age 58 (55 for police and fire members) when determining monthly benefit.

### Benefit Changes after Retirement

Members may choose to continue participation in a variable equities investment account after retiring and may experience annual benefit fluctuations due to changes in the market value of equity investments.

Under ORS 238.360 monthly benefits are adjusted annually through cost-of-living changes. The cap on the COLA in fiscal year 2015 and beyond will vary based on the amount of the annual benefit, in accordance with *Moro* decision.

#### OPSRP Pension Program (OPSRP DB)

#### NOTES TO BASIC FINANCIAL STATEMENTS

June 30, 2019

Pension Benefits

The ORS Chapter 238A Defined Benefit Pension Program provides benefits to members hired on or after August 29, 2003.

This portion of OPSRP provides a life pension funded by employer contributions. Benefits are calculated with the following formula for members who attain normal retirement age: police and fire – 1.8 percent is multiplied by the number of years of service and the final average salary.

Normal retirement age for police and fire members is age 60 or age 53 with 25 years of retirement credit. To be classified as a police and fire member, the individual must have been employed continuously as a police and fire member for at least five years immediately preceding retirement.

General Service: 1.5 percent is multiplied by the number of years of service and the final average salary. Normal retirement age for general service members is age 65, or age 58 with 30 years of retirement credit.

A member of the pension program becomes vested on the earliest of the following dates: the date the member completes 600 hours of service in each of five calendar years, the date the member reaches normal retirement age, and, if the pension program is terminated, the date on which the termination becomes effective.

### Death Benefits

Upon the death of a non-retired member, the spouse or other person who is constitutionally required to be treated in the same manner as the spouse receives for life 50 percent of the pension that would otherwise have been paid to the deceased member.

### Disability Benefits

A member who has accrued 10 or more years of retirement credits before the member becomes disabled or a member who becomes disabled due to job-related injury shall receive a disability benefit of 45 percent of the member's salary determined as of the last full month of employment before the disability occurred.

### Benefit Changes After Retirement

Under ORS 238A.210 monthly benefits are adjusted annually through cost-of-living changes. The cap on the COLA in fiscal year 2015 and beyond will vary based on the amount of the annual benefit, in accordance with *Moro* decision.

### NOTES TO BASIC FINANCIAL STATEMENTS

June 30, 2019

### Contributions

PERS funding policy provides for monthly employer contributions at actuarially determined rates. These contributions, expressed as a percentage of covered payroll, are intended to accumulate sufficient assets to pay benefits when due. This funding policy applies to the PERS Defined Benefit Plan and the Other Postemployment Benefit Plans.

Employer contribution rates during the period were based on the December 31, 2015 actuarial valuation, which became effective July 1, 2017. The State of Oregon and certain schools, community colleges, and political subdivisions have made unfunded actuarial liability payments, and their rates have been reduced.

Employer contributions for the year ended June 30, 2019 were \$150,955.

### Pension Plan Comprehensive Annual Financial Report (CAFR)

Oregon PERS produces an independently audited CAFR which can be found at: <a href="https://www.oregon.gov/pers/Documents/Financials/CAFR/2017-CAFR.pdf">https://www.oregon.gov/pers/Documents/Financials/CAFR/2017-CAFR.pdf</a>. For purposes of measuring the net pension liability, deferred outflows and inflows of resources related to pensions, and pension expense, information about the fiduciary net position of Oregon PERS and additions to/deductions from Oregon PERS' fiduciary net position have been determined on the same basis as they are reported by Oregon PERS. For this purpose, benefit payments (including refunds of employee contributions) are recognized when due and payable in accordance with the benefit terms. Investments are reported at fair value.

#### **Actuarial Valuations**

The employer contribution rates effective July 1, 2017, through June 30, 2019, were set using the entry age normal actuarial cost method. For the Tier One/Tier Two component of the PERS Defined Benefit Plan, this method produced an employer contribution rate consisting of (1) an amount for normal cost (the estimated amount necessary to finance benefits earned by the employees during the current service year), (2) an amount for the amortization of unfunded actuarial accrued liabilities, which are being amortized over a fixed period with new unfunded actuarial accrued liabilities being amortized over 20 years.

For the OPSRP Pension Program component of the PERS Defined Benefit Plan, this method produced an employer contribution rate consisting of (a) an amount for normal cost (the estimated amount necessary to finance benefits earned by the employees during the current service year), (b) an actuarially determined amount for funding a disability benefit component, and (c) an amount for the amortization of unfunded actuarial accrued liabilities, which are being amortized over a fixed period with new unfunded actuarial liabilities being amortized over 16 years.

### NOTES TO BASIC FINANCIAL STATEMENTS

June 30, 2019

# **Actuarial Methods and Assumptions:**

Valuation Date	December 31, 2016					
Measurement Date	June 30, 2018					
Experience Study	2016, published July 26, 2017					
Actuarial Assumptions:						
Actuarial Cost Method	Entry age normal					
Inflation Rate	2.50 percent					
Long-term Expected Rate of Return	7.20 percent					
Discount Rate	7.20 percent					
Projected Salary Increases	3.50 percent					
Cost of living adjustment (COLA)	Blend of 2.00% COLA and graded COLA (1.25%/.15%) in accordance with <i>Moro</i> decision; blend based on service.					
Mortality	Health retirees and beneficiaries: RP-2000 sex- distinct, generational per Scale BB, with collar adjustments and set-backs as described in the valuation.					
	<b>Active members:</b> Mortality rates are a percentage of health retiree rates that vary by group, as described in the valuation.					
	<b>Disabled retirees:</b> Mortality rates are a percentage (70% for males, 95% for females) of the RP-2000 sex distinct, generational per scale BB, disabled mortality table.					

Actuarial valuations of an ongoing plan involve estimates of the value of reported amounts and assumptions about the probability of events far into the future.

Actuarially determined amounts are subject to continual revision as actual results are compared to past expectations and new estimates are made about the future.

#### NOTES TO BASIC FINANCIAL STATEMENTS

June 30, 2019

Experience studies are performed as of December 31 of even numbered years. The methods and assumptions shown above are on the 2016 Experience Study, which reviewed experience for the four-year period ended December 31, 2016.

### Discount Rate

The discount rate used to measure the total pension liability was 7.20 percent. The projection of cash flows used to determine the discount rate assumed that contributions from plan members and those of the contributing employers are made at the contractually required rates, as actuarially determined. Based on those assumptions, the pension plan's fiduciary net position was projected to be available to make all projected future benefit payments of current plan members. Therefore, the long-term expected rate of return on Plan investments was applied to all periods of projected benefit payments to determine the total pension liability.

### Long-Term Expected Rate of Return

To develop an analytical basis for the selection of the long-term expected rate of return assumption, in July 2015 the PERS Board reviewed long-term assumptions developed by both Milliman's capital market assumptions team and the Oregon Investment Council's (OIC) investment advisors. Each asset class assumption is based on a consistent set of underlying assumptions, and includes adjustment for the inflation assumption. These assumptions are not based on historical returns, but instead are based on a forward-looking capital market economic model.

For more information on the Plan's portfolio, assumed asset allocation, and the long-term expected rate of return for each major asset class, calculated using both arithmetic and geometric means, see PERS' audited financial statements at:

https://www.oregon.gov/pers/Documents/Financials/CAFR/2018-CAFR.pdf

### Assumed Asset Allocation

Asset Class	Low Range	High Range	OIC Target
Cash	0.0%	3.0%	0.0%
Debt Securities	15.0%	25.0%	20.0%
Public Equity	32.5%	42.5%	37.5%
Private Equity	13.5%	21.5%	17.5%
Real Estate	9.5%	15.5%	12.5%

#### NOTES TO BASIC FINANCIAL STATEMENTS

June 30, 2019

Alternative Equity	0.0%	12.5%	12.5%
Opportunity Portfolio	0.0%	3.0%	0.0%
Total			100.0%

Pension Liabilities, Pension Expense, and Deferred Outflows of Resources and Deferred Inflows of Resources Related to Pensions

At June 30, 2019, the District reported a liability of \$1,223,212 for its proportionate share of the net pension liability. The net pension liability was measured at June 30, 2018, and the total pension liability used to calculate the net pension liability was determined by an actuarial valuation as of that date.

The District's proportion of the net pension liability was based on a projection of the District's long-term share of contributions to the pension plan relative to the projected contributions of all participating employers, actuarially determined. At December 31, 2018 the District's proportion was 0.00807471%.

For the year ended June 30, 2019, the District recognized pension expense of \$156,720. At June 30, 2019, the District reported deferred outflows of resources and deferred inflows of resources related to pensions from the following sources:

		rred Outflows Resources	Deferred Inflows of Resources		
Differences between expected and actual					
experience	\$	41,610	\$	-	
Changes of assumptions		284,395		-	
Net difference between projected and actual					
earnings on investments		-		(54,318)	
Changes in proportionate share		-		(290,645)	
Differences between employer contributions and					
employer's proportionae share of system					
contributions		45,844		(2,603)	
Total (prior to post-MD contributions)		371,849		(347,566)	
Contributions subsequent to the MD		119,806		<u> </u>	
Total subsequent to post-MD contributions)	\$	491,655	\$	(347,566)	
Net Deferred Outflow/(Inflow) of Resources			\$	144,089	

Amounts reported as deferred outflows of resources related to pensions resulting from contributions subsequent to the measurement date will be recognized as a reduction of the net pension liability in the year ended June 30, 2019.

#### NOTES TO BASIC FINANCIAL STATEMENTS

June 30, 2019

Other amounts reported as deferred outflows of resources and deferred inflows of resources related to pensions will be recognized in subsequent years as follows:

	D	eferred
	Outflov	v/(Inflow) of
	Resource	s (prior to post-
	measu	rement date
Year ended June 30:	cont	ributions)
2020	ф.	72.102
2020	\$	73,193
2021		28,332
2022		(79,285)
2023		(4,751)
2024		6,794

Sensitivity of the District's Proportionate Share of the Net Pension Liability to Changes in the Discount Rate

The following presents the District's proportionate share of the net pension liability calculated using the discount rate of 7.20 percent, as well as what the District's proportionate share of the net pension liability would be if it were calculated using a higher discount rate that is 1-percentage-point lower (6.20 percent) or 1-percentage-point higher (8.20 percent) than the current rate:

District's proportionate share of the net pension liability (asset):

19	% Decrease	D	iscount Rate	1% Increase				
(6.20%)			(7.20%)	(8.20%)				
\$	2,044,219	\$	1,223,212	\$	545,539			

Changes Subsequent to the Measurement Date

We are not aware of any changes subsequent to the June 30, 2018 measurement date that meet this requirement and thus would require a brief description under GASB standard.

### C. Collective Bargaining

At June 30, 2019, there were 17 total staff represented by the District. Of this amount, six staff were covered under collective bargaining agreements. The current agreement was ratified on July 1, 2019 and expires on June 30, 2021.

### NOTES TO BASIC FINANCIAL STATEMENTS

June 30, 2019

#### D. New Pronouncements

For the fiscal year ended June 30, 2019, the District implemented the following new accounting standards:

GASB Statement No. 88, Certain Disclosures Related to Debt, Including Borrowing and Direct Placements – This statement addresses the information that is disclosed in the notes to government financial statements related to debt, including borrowing and direct placements. It also clarifies which liabilities governments should include when disclosing information related to debt.

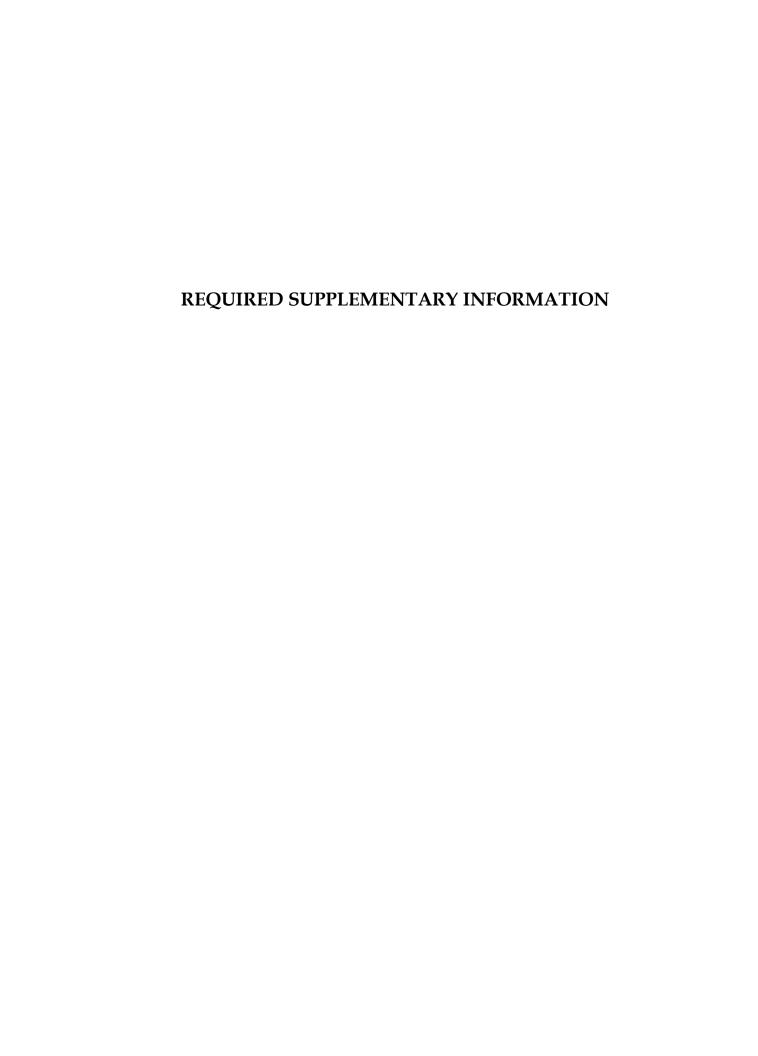
The District will implement applicable new GASB pronouncements no later than the required fiscal year. Management has not determined the effect on the financial statements for implementing any of the following pronouncements:

GASB Statement No. 84, *Fiduciary Activities* – This statement established criteria and guidance for identifying fiduciary activities of all state and local governments for accounting and financial reporting purposes, as well as the reporting requirements for these fiduciary funds. The statement is effective for fiscal years beginning after December 15, 2018.

GASB Statement No. 87, *Leases* – This statement addresses the accounting and financial reporting for leases by governments, requiring recognition of certain lease assets and liabilities for leases that were previously classified as operating leases. The statement is effective for fiscal years beginning after December 15, 2019.

### E. Subsequent Events

Management has evaluated subsequent events through December 10, 2019, which was the date that the financial statements were available to be issued.



# SCHEDULES OF THE DISTRICT'S PROPORTIONATE SHARE OF THE NET PENSION LIABILITY AND DISTRICT CONTRIBUTIONS

# **OREGON PERS SYSTEM**

# Schedule of the District's Proportionate Share of the Net Pension Liability

		2019		2018	2017		2016			2015
District's proportion of the net pension liability District's proportionate share of	pension liability 0.00807471%		0.00843683%		0.01266605%		0.01408358%		0.01409645%	
the net pension liability (asset)	\$	1,223,212	\$	1,137,288	\$	1,901,467	\$	808,603	\$	(319,526)
District's covered-employee payroll District's proportionate share of the net pension liability as a percentage of its covered-	\$	589,636	\$	565,386	\$	739,526	\$	691,552	\$	673,107
employee payroll		207.45%		201.15%		257.12%		116.93%		-47.47%
Plan fiduciary net position as a percentage of the total pension liability (from audited schedules)		82.07%		83.12%		80.53%		91.88%		103.59%
Schedule of District Contributions										
		2019		2018	2017		2016		2015	
Contractually required contribution Contributions in relation to the	\$	150,955	\$	180,324	\$	167,857	\$	118,150	\$	194,600
contractually required contribution		(150,955)		(180,324)		(167,857)		(118,150)		(194,600)
Contribution deficiency (excess)	\$		\$	_	\$		\$	<u>-</u>	\$	<u>-</u>
District's covered-employee payroll Contributions as a percentage of	\$	518,051	\$	617,794	\$	756,226	\$	631,809	\$	713,605
covered-employee payroll		29%		29%		22%		19%		27%

# SCHEDULE OF REVENUES, EXPENDITURES, AND CHANGES IN FUND BALANCE - BUDGET AND ACTUAL

# GENERAL FUND

REVENUES	Original Budget	Final Budget	Variance with Final Budget Over (Under)	Actual GAAP Basis
Local revenue Property taxes Other Intermediate revenue State revenues	\$ 2,603,589 166,860 106,000	\$ 2,603,589 166,860 106,000	88,915 12,128 (1,655) 2,098	\$ 2,692,504 178,988 104,345 2,098
Total revenues	2,876,449	2,876,449	101,486	2,977,935
EXPENDITURES Current				
Instruction Support services	996,104 677,984	945,838 677,984	(89,726) (598)	856,112 677,386
Building acquisition Contingency	18,000 100,000	18,000 100,000	(18,000) (100,000)	<u>-</u>
Total expenditures	1,792,088	1,741,822	(208,324)	1,533,498
Excess (deficiency) of revenues over (under) expenditures	1,084,361	1,134,627	309,810	1,444,437
OTHER FINANCING SOURCES (USES) Distributions to local school districts Transfers out	(1,346,500) (39,451)	(1,396,766) (39,451)	(21,322)	(1,375,444) (39,451)
Net change in fund balance	(301,590)	(301,590)	331,132	29,542
Fund balance - beginning	861,590	861,590	(28,581)	833,009
Fund balance - ending	\$ 560,000	\$ 560,000	\$ 302,551	\$ 862,551

# SCHEDULE OF REVENUES, EXPENDITURES, AND CHANGES IN FUND BALANCE - $$\operatorname{\mathtt{BUDGET}}$ AND ACTUAL

# OREGON PREKINDERGARTEN PROGRAM FUND

	Original and	Variance with	Actual
	Final	Final Budget	GAAP
	Budget	Over (Under)	Basis
REVENUES			
Intermediate revenue	\$ 260,000	\$ (260,000)	\$ -
State revenue	20,000	176,688	196,688
Total revenues	280,000	(83,312)	196,688
EXPENDITURES			
Current			
Instruction	280,000	(75,812)	204,188
Excess (deficiency) of revenues			
over (under) expenditures	-	(7,500)	(7,500)
Fund balance - beginning	<u>-</u>	7,500	7,500
Fund balance - ending	<u>\$</u>	<u>\$</u>	<u>\$</u>

# SCHEDULE OF REVENUES, EXPENDITURES, AND CHANGES IN FUND BALANCE - $$\operatorname{\mathtt{BUDGET}}$ AND ACTUAL

# IDEA FUND

	Ori	ginal and		ance with	Actual			
		Final		al Budget	GAAP			
	]	Budget	Ove	er (Under)	Basis			
REVENUES								
Federal revenue	\$	285,788	\$	(16,808)	\$	268,980		
EXPENDITURES								
Current								
Instruction		15,152		(5,002)		10,150		
Excess (deficiency) of revenues								
over (under) expenditures		270,636		(11,806)		258,830		
OTHER FINANCING SOURCES (USES)								
Distributions to local school districts		(270,636)		11,806		(258,830)		
Net change in fund balance		-		-		-		
Fund balance - beginning		<u>-</u>		<u>-</u>				
Fund balance - ending	\$	<u>-</u>	\$	<u>-</u>	\$	_		

# OTHER SUPPLEMENTARY INFORMATION

# COMBINING AND INDIVIDUAL FUND STATEMENTS AND SCHEDULE

# COMBINING BALANCE SHEET

# NONMAJOR GOVERNMENTAL FUNDS

June 30, 2019

	Healthy Families Grant Fund		Cooperative Purchasing Fund		Systems Performance Review Fund		Debt Service Debt Reserve Fund		Total Nonmajor Governmental Funds	
ASSETS										
Cash and cash equivalents Other receivables	\$	10,718 7,715	\$	3,713	\$	372	\$ 	39,487	\$ 	50,205 11,800
Total assets	\$	18,433	\$	3,713	\$	372	\$	39,487	\$	62,005
LIABILITIES AND FUND BALANCES										
Liabilities										
Interfund payable	\$		\$	3,713	\$	372	\$		\$	4,085
Fund balances										
Restricted for grant programs		18,433		-		-		-		18,433
Restricted for debt service		<u>-</u>		<u>-</u>		<u>-</u>		39,487		39,487
Total fund balances		18,433						39,487		57,920
Total liabilities and fund balances	\$	18,433	\$	3,713	\$	372	\$	39,487	\$	62,005

# COMBINING STATEMENT OF REVENUES, EXPENDITURES, AND CHANGES IN FUND BALANCES

# NONMAJOR GOVERNMENTAL FUNDS

	Sı	ecial Revenue Fu	nds	Debt S	Total		
	Healthy	Cooperative	Systems	Debt	Debt	Nonmajor	
	Families Grant	Purchasing	Purchasing Performance		Reserve	Governmental	
	Fund	Fund	Review Fund	Fund	Fund	Funds	
REVENUES			_				
Local revenues	\$ -	\$ 118,419	\$ -	\$ -	\$ -	\$ 118,419	
State revenue	51,115	-	-	-	-	51,115	
Federal revenue			5,517	<u>-</u>		5,517	
Total revenues	51,115	118,419	5,517			175,051	
EXPENDITURES							
Current							
Instruction	46,818	-	-	-	-	46,818	
Support services	-	118,419	5 <i>,</i> 517	-	-	123,936	
Debt services				39,451		39,451	
Total expenditures	46,818	118,419	5,517	39,451		210,205	
Excess (deficiency) of revenues							
over (under) expenditures	4,297	-	-	(39,451)	-	(35,154)	
OTHER FINANCING SOURCES (USES)							
Transfers in				39,451		39,451	
Net change in fund balances	4,297	-	-	-	-	4,297	
Fund balances - beginning	14,136				39,487	53,623	
Fund balances - ending	\$ 18,433	\$ -	\$ -	\$ -	\$ 39,487	\$ 57,920	

# SCHEDULE OF REVENUES, EXPENDITURES, AND CHANGES IN FUND BALANCE - BUDGET AND ACTUAL

# HEALTHY FAMILIES GRANT FUND

	Original and Final Budget		Variance with Final Budget Over (Under)		 Actual GAAP Basis
REVENUES State revenue	\$	47,333	\$	3,782	\$ 51,115
EXPENDITURES Current Instruction		56,884		(10,066)	 46,818
Excess (deficiency) of revenues over (under) expenditures		(9,551)		13,848	4,297
Fund balance - beginning		9,551		4,585	 14,136
Fund balance - ending	\$		\$	18,433	\$ 18,433

# SCHEDULE OF REVENUES, EXPENDITURES, AND CHANGES IN FUND BALANCE - $$\operatorname{\mathtt{BUDGET}}$ AND ACTUAL

# COOPERATIVE PURCHASING FUND

	Original and Final Budget		Fir	riance with nal Budget er (Under)	 Actual Budget Basis	
REVENUES Local revenue	\$	297,500	<u>\$</u>	(179,081)	\$ 118,419	
EXPENDITURES  Current  Support services		297,500		(179,081)	 118,419	
Excess (deficiency) of revenues over (under) expenditures		-		-	-	
Fund balance - beginning		<u>-</u>		<u>-</u>	 <u>-</u>	
Fund balance - ending	\$	<u>-</u>	\$	<u>-</u>	\$ <u>-</u>	

# SCHEDULE OF REVENUES, EXPENSES, AND CHANGES IN FUND NET POSITION - BUDGET AND ACTUAL

### SYSTEMS PERFORMANCE REVIEW FUND

	Original and Final Budget		Fina	ance with al Budget r (Under)	Actual GAAP Basis	
REVENUES Federal revenue	\$	9,520	\$	(4,003)	\$	5,517
EXPENSES Current Support services		9,520		(4,003)		5,517
Excess (deficiency) of revenues over (under) expenses		-		-		-
Net position - beginning						
Net position - ending	\$	<u>-</u>	\$	<u>-</u>	\$	

# SCHEDULE OF REVENUES, EXPENDITURES, AND CHANGES IN FUND BALANCE - BUDGET AND ACTUAL

# DEBT SERVICE FUND

	Original and Final Budget	Variance with Final Budget Over (Under)	Actual GAAP Basis
REVENUES	\$ -	\$ -	\$ -
EXPENDITURES Debt services	39,451	<u> </u>	39,451
Excess (deficiency) of revenues over (under) expenditures	(39,451)	-	(39,451)
OTHER FINANCING SOURCES (USES) Transfers in	39,451	<del>-</del>	39,451
Net change in fund balance	-	-	-
Fund balance - beginning			
Fund balance - ending	<u> </u>	<u> - </u>	\$ -

# SCHEDULE OF REVENUES, EXPENDITURES, AND CHANGES IN FUND BALANCE - $$\operatorname{\mathtt{BUDGET}}$ AND ACTUAL

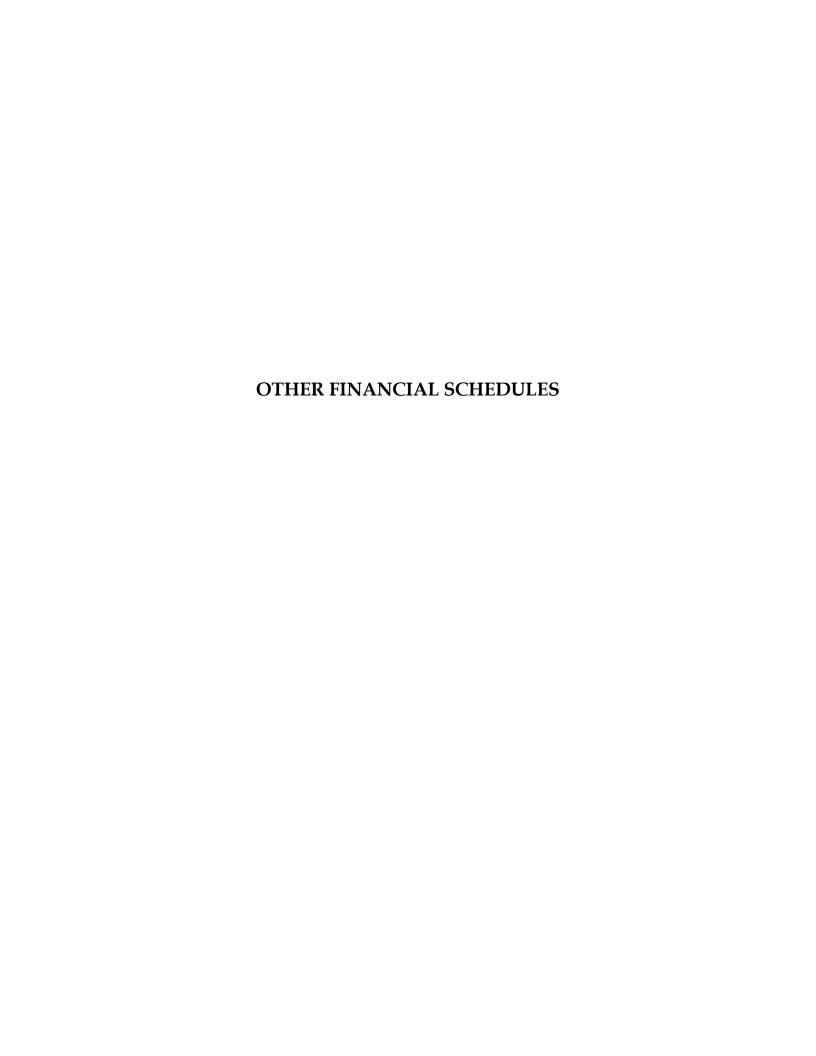
# DEBT RESERVE FUND

	Original and Final Budget		Variand Final E Over (U	Budget	Actual GAAP Basis
REVENUES	\$	-	\$	-	\$ -
EXPENDITURES		<u>-</u>		<u>-</u>	 <u>-</u>
Excess (deficiency) of revenues over (under) expenditures		-		-	-
Fund balance - beginning		39,485		2	 39,487
Fund balance - ending	\$	39,485	\$	2	\$ 39,487

# SCHEDULE OF REVENUES, EXPENSES, AND CHANGES IN FUND NET POSITION - BUDGET AND ACTUAL

# INTERNAL SERVICE - UNEMPLOYMENT FUND

	Original and Final Budget	Variance with Final Budget Over (Under)	Actual GAAP Basis	
REVENUES	\$ -	\$ -	\$ -	
EXPENDITURES  Current Support services	152,888	(150,987)	1,901	
Excess (deficiency) of revenues over (under) expenditures	(152,888)	150,987	(1,901)	
Fund balance - beginning	152,888		152,888	
Fund balance - ending	<u>\$</u>	\$ 150,987	\$ 150,987	



# NORTH CENTRAL EDUCATION SERVICE DISTRICT

Gilliam County, Oregon

# REVENUE SUMMARY - ALL FUNDS

Revenue from Local Sources		Fund 100		Fund 200		Fund 300		Fund 600
1110 Ad Valorem Taxes Levied by District	\$	2,675,817.44	\$	-	\$	-	\$	-
1190 Penalties and Interest on Taxes		16,686.69		-		-		-
1500 Earnings on Investments		34,723.23		-		-		-
1910 Rentals		64,145.97		-		-		-
1940 Services Provided Other Local Education								
Agencies		40,402.72		118,419.14		-		-
1980 Fees Charged to Grants		13,490.41		-		-		-
1990 Miscellaneous		26,225.73		-		-		-
Total Revenue from Local Sources	\$	2,871,492.19	\$	118,419.14	\$	-	\$	-
Revenue from Intermediate Sources		Fund 100		Fund 200		Fund 300		Fund 600
2199 Other Intermediate Sources	\$	104,345.00	\$	-	\$	-	\$	-
<b>Total Revenue from Intermediate Sources</b>	\$	104,345.00	\$	-	\$	-	\$	
Revenue from State Sources		Fund 100		Fund 200		Fund 300		Fund 600
3299 Other Restricted Grants-in-Aid	\$	2,098.00	\$	247,802.64	\$	-	\$	-
<b>Total Revenue from State Sources</b>	\$	2,098.00	\$	247,802.64	\$	-	\$	-
Revenue from Federal Sources		Fund 100		Fund 200		Fund 300		Fund 600
4500 Restricted Revenue From the Federal		Tulia 100		Tuliu 200		Tulia 300		runa 000
	\$		\$	269,964.67	\$		\$	
Government Through the State 4700 Grants-In-Aide From the Federal	Ψ	-	ψ	209,904.07	ψ	_	Ψ	_
Government Through Other								
Intermediate Agencies		_		4,531.37		_		_
Total Revenue from Federal Sources	\$		\$	274,496.04	\$		\$	
Total Revenue Hom Federal Sources	Ψ		Ψ	2/1/1/0.01	Ψ		Ψ	
Revenue from Other Sources		Fund 100		Fund 200		Fund 300		Fund 600
5200 Interfund Transfers	\$	-	\$	-	\$	39,451.00	\$	-
5400 Resources - Beginning Fund Balance		833,008.88		21,636.28		39,487.52		152,887.83
<b>Total Revenue from Other Sources</b>	\$	833,008.88	\$	21,636.28	\$	78,938.52	\$	152,887.83
Grand Totals	\$	3,810,944.07	\$	662,354.10	\$	78,938.52	\$	152,887.83

# NORTH CENTRAL EDUCATION SERVICE DISTRICT

# Gilliam County, Oregon

# EXPENDITURE SUMMARY - GENERAL FUND

Instruction Expenditures		Totals	Object 100	Object 200	Object 300	Object 400	Object 600	Object 700
1131 High School Programs	\$	16,609.71	\$ 2,655.33	\$ 1,294.05	\$ 12,585.33	\$ -	\$ 75.00	\$ -
1220 Restrictive Programs - Students with								
Disabilities		532,929.28	273,411.29	175,233.27	71,703.32	12,581.40	-	-
1231 Sensory Impaired		189,458.99	90,389.34	34,144.61	60,769.83	4,155.21	-	-
1260 Treatment and Habilitation		117,114.17	57,911.03	30,981.06	27,032.83	1,154.25	35.00	-
<b>Total Instruction Expenditures</b>	\$	856,112.15	\$ 424,366.99	\$ 241,652.99	\$ 172,091.31	\$ 17,890.86	\$ 110.00	\$ -
Support Services Expenditures		Totals	Object 100	Object 200	Object 300	Object 400	Object 600	Object 700
2130 Health Services	\$	2,867.20	\$ 1,096.06	\$ 1,771.14	\$ -	\$ -	\$ -	\$ -
2210 Improvement of Instruction		61,950.36	35,404.39	18,939.41	7,575.11	31.45	-	-
2222 Library/Media Services		9,250.33	6,195.77	3,019.56	-	35.00	-	-
2229 Other Educational Media Services		21,250.29	14,776.00	2,983.34	2,457.59	974.36	59.00	-
2240 Instructional Staff Development		782.25	-	-	782.25	-	-	-
2310 Board of Education Services		31,981.09	5,293.74	3,850.96	15,369.02	102.50	7,364.87	-
2321 Office and Superintendent Services		25,731.72	12,098.25	970.46	12,176.68	236.33	250.00	-
2324 State and Federal Relations Services		25,000.04	-	-	25,000.04	-	-	-
2329 Other Executive Administrative Services		71,609.70	18,330.57	12,406.13	40,873.00	-	-	-
2520 Fiscal Services		71,899.26	35,566.78	23,874.82	10,573.03	1,342.17	542.46	-
2540 Operation and Maintenance of Plant								
Services		63,048.34	3,104.13	772.06	51,972.63	1,100.87	6,098.65	ı
2661 Technology Services - Service Area								
Direction		289,954.68	71,933.29	43,475.36	89,677.68	84,467.35	401.00	1
2669 Other Technology Services		2,062.31	1,206.96	855.35	-	ı	-	ı
<b>Total Support Services Expenditures</b>	\$	677,387.57	\$ 205,005.94	\$ 112,918.59	\$ 256,457.03	\$ 88,290.03	\$ 14,715.98	\$ -
Other Uses Expenditures		Totals	Object 100	Object 200	Object 300	Object 400	Object 600	Object 700
5200 Transfers of Funds	\$	39,451.00	\$ -	\$ -	\$ -	\$ -	\$ -	\$ 39,451.00
5300 Apportionment of Funds by ESD		1,375,442.26	-	-	-	-	-	1,375,442.26
<b>Total Other Uses Expenditures</b>	\$ 1	1,414,893.26	\$ -	\$ -	\$ -	\$ -	\$ -	\$ 1,414,893.26
Grand Total	\$ 2	2,948,392.98	\$ 629,372.93	\$ 354,571.58	\$ 428,548.34	\$ 106,180.89	\$ 14,825.98	\$ 1,414,893.26

# NORTH CENTRAL EDUCATION SERVICE DISTRICT

Gilliam County, Oregon

# EXPENDITURE SUMMARY - SPECIAL REVENUE FUNDS

For the Year Ended June 30, 2019

Instruction Expenditures		Totals	C	Object 100	О	bject 200	О	bject 300	C	bject 400	C	bject 600	(	Object 700
1140 Pre-kindergarten Programs	\$	204,188.04	\$	24,185.59	\$	15,526.51	\$ 1	101,538.61	\$	51,375.55	\$	11,561.78	\$	-
1250 Less Restrictive Programs for Students														
with Disabilities		10,149.17		2,750.79		1,104.61		6,293.77		-		-		-
1260 Treatment and Habilitation		46,817.98		27,610.06		9,561.18		5,122.17		1,835.44		2,689.13		-
Total Instruction Expenditures	\$	261,155.19	\$	54,546.44	\$	26,192.30	<b>\$</b> 1	112,954.55	\$	53,210.99	\$	14,250.91	\$	-
	_													
Support Services Expenditures		Totals	C	Object 100	О	bject 200	O	bject 300	C	bject 400	C	bject 600	(	Object 700
2190 Service Direction, Student Support														
Services	\$	5,516.87	\$	2,031.00	\$	845.17	\$	2,640.70	\$	=	\$	=	\$	-
2520 Fiscal Services		118,419.14						408.00		118,011.14		-		-
<b>Total Support Services Expenditures</b>	\$	123,936.01	\$	2,031.00	\$	845.17	\$	3,048.70	\$	118,011.14	\$	-	\$	-
Other Uses Expenditures		Totals	C	Object 100	О	bject 200	O	bject 300	C	bject 400	C	bject 600	(	Object 700
5300 Apportionment of Funds by ESD	\$	258,830.00	\$	-	\$	-	\$	-	\$	-	\$	-	\$	258,830.00
<b>Total Other Uses Expenditures</b>	\$	258,830.00	\$	-	\$	-	\$	-	\$	-	\$	-	\$	258,830.00

# EXPENDITURE SUMMARY - DEBT SERVICE FUND

For the Year Ended June 30, 2019

Other Uses Expenditures		Totals	C	bject 600
5100 Debt Service	4	\$ 39,451.00	\$	39,451.00
	Total Other Uses Expenditures \$	\$ 39,451.00	\$	39,451.00
Grand Total	\$	\$ 39,451.00	\$	39,451.00

# NORTH CENTRAL EDUCATION SERVICE DISTRICT Gilliam County, Oregon

# EXPENDITURE SUMMARY - INTERNAL SERVICE FUNDS

Support Services		Totals	0	bject 200
2640 Staff Services		\$ 1,901.00	\$	1,901.00
	<b>Total Support Services</b>	\$ 1,901.00	\$	1,901.00
<b>Grand Total</b>		\$ 1,901.00	\$	1,901.00

# SCHEDULE OF EXPENDITURES OF FEDERAL AWARDS

Federal Grantor, Pass-Through Grantor, Program Title	CFDA	Revenues	Expenditures
U.S. Department of Education			
Passed through Oregon Department of Education			
IDEA Enhancement	84.027	1,502	1,502
SPR&I	84.027	2,653	2,653
Race to the Top	84.412	2,098	2,098
Passed through Spray School District			
IDEA Enhancement	84.027	4,401	4,401
Individuals with Disabilities Act, Part B	84.027	1,128	1,128
Passed through Mitchell School District			
IDEA Enhancement	84.027	52,112	52,112
Individuals with Disabilities Act, Part B	84.027	1,128	1,128
Passed through Fossil School District			
IDEA Enhancement	84.027	75,024	75,024
Individuals with Disabilities Act, Part B	84.027	1,399	1,399
Passed through Condon School District			
IDEA Enhancement	84.027	28,510	28,510
Individuals with Disabilities Act, Part B	84.027	1,591	1,591
Passed through Arlington School District			
IDEA Enhancement	84.027	32,562	32,562
Individuals with Disabilities Act, Part B	84.027	1,591	1,591
Passed through Sherman County School District			
IDEA Enhancement	84.027	66,221	66,221
Individuals with Disabilities Act, Part B	84.027	1,591	1,591
Total U.S. Department of Education		273,511	273,511
Special Ed Preschool Grant	84.173	986	986
Total federal expenditures		\$ 274,497	\$ 274,497

# AUDIT COMMENTS AND DISCLOSURES REQUIRED BY FEDERAL AND STATE REGULATIONS



# INDEPENDENT AUDITOR'S REPORT REQUIRED BY OREGON STATE REGULATIONS

Board of Directors North Central Education Service District Condon, Oregon 97823

We have audited the basic financial statements of North Central Education Service District as of and for the year ended June 30, 2019, and have issued our report thereon dated December 10, 2019. We conducted our audit in accordance with auditing standards generally accepted in the United States of America.

# Compliance

As part of obtaining reasonable assurance about whether North Central Education Service District's financial statements are free of material misstatement, we performed tests of its compliance with certain provisions of laws, regulations, contracts, and grants, including the provisions of Oregon Revised Statutes, as specified in Oregon Administrative Rules 162-010-0000 through 162-010-0320 of the Minimum Standards for Audits of Oregon Municipal Corporations, noncompliance with which could have a direct and material effect on the determination of financial statement amounts. However, providing an opinion on compliance with those provisions was not an objective of our audit, and accordingly, we do not express such an opinion.

We performed procedures to the extent we considered necessary to address the required comments and disclosures, which included, but were not limited to, the following:

Deposit of public funds with financial institutions (ORS Chapter 295)

Indebtedness limitations, restrictions, and repayment

Budgets legally required (ORS Chapter 294)

Insurance and fidelity bonds in force or required by law

Programs funded from outside sources

Authorized investment of surplus funds (ORS Chapter 294)

Public contracts and purchasing (ORS Chapters 279A, 279B, 279C)

In connection with our testing, nothing came to our attention that caused us to believe the District was not in substantial compliance with certain provisions of laws, contracts, and grants, including the provisions of Oregon Revised Statutes, as specified in Oregon Administrative Rules 162-010-0000 through 162-010-0320 of the Minimum Standards for Audits of Oregon Municipal Corporations, except as follows:

**A.** The District was not in compliance with Oregon Revised Statutes related to Public Contracts and Purchasing.

#### OAR 162-010-0230 Internal Control

In planning and performing our audit, we considered North Central Education Service District's internal control over financial reporting as a basis for designing our auditing procedures for the purpose of expressing our opinions on the financial statements, but not for the purpose of expressing an opinion on the effectiveness of North Central Education Service District's internal control over financial reporting. Accordingly, we do not express an opinion on the effectiveness of North Central Education Service District's internal control over financial reporting. However, we noted one matter that we have reported to management of the District in a separate letter dated December 10, 2019.

# North Central Education Service District's Response to Findings

The District's response to the findings identified in our audit is described in the accompanying schedule of findings and responses. North Central Education Service District's response was not subjected to the auditing procedures applied in the audit of the financial statements and, accordingly, we express no opinion on it.

This report is intended solely for the information and use of the board of directors and management of North Central Education Service District and the Oregon Secretary of State, and is not intended to be, and should not be used by anyone other than these parties.

Accuity, LLC

December 10, 2019

# SUPPLEMENTAL INFORMATION REQUIRED BY OREGON DEPARTMENT OF EDUCATION

For the Year Ended June 30, 2019

Part A is needed for computing Oregon's full allocation for ESEA, Title I, and other Federal Funds for Education.

A.	Energy Bill for Heating - All Funds:
	Please enter your expenditures for
	electricity and heating fuel for these
	Functions and Objects.

	Objects 325 and 326	
Function 2540	\$ 21,199	
Function 2550	\$ -	

B. Replacement of	Equipment -	General Fund:
-------------------	-------------	---------------

Include all General Fund expenditures in object 542, except for the following exclusions:

\$ _

Exclude these functions: Exclude these functions:

1113, 1122, and 1132	Co-curricular Activities	4150	Construction
1140	Pre-Kindergarten	2550	Pupil Transportation
1300	Continuing Education	3100	Food Service
1400	Summer School	3300	Community Services



# INDEPENDENT AUDITOR'S REPORT ON INTERNAL CONTROL OVER FINANCIAL REPORTING AND ON COMPLIANCE AND OTHER MATTERS BASED ON AN AUDIT OF FINANCIAL STATEMENTS PERFORMED IN ACCORDANCE WITH GOVERNMENT AUDITING STANDARDS

Board of Directors North Central Education Service District Condon, Oregon 97823

We have audited, in accordance with the auditing standards generally accepted in the United States of America and the standards applicable to financial audits contained in *Government Auditing Standards* issued by the Comptroller General of the United States, the financial statements of the governmental activities, each major fund, and the aggregate remaining fund information of North Central Education Service District, as of and for the year ended June 30, 2019, and the related notes to the financial statements, which collectively comprise the District's basic financial statements, and have issued our report thereon dated December 10, 2019.

### **Internal Control over Financial Reporting**

In planning and performing our audit, we considered North Central Education Service District's internal control over financial reporting to determine the audit procedures that are appropriate in the circumstances for the purpose of expressing our opinions on the financial statements, but not for the purpose of expressing an opinion on the effectiveness of North Central Education Service District's internal control. Accordingly, we do not express an opinion on the effectiveness of North Central Education Service District's internal control.

A *deficiency in internal control* exists when the design or operation of a control does not allow management or employees, in the normal course of performing their assigned functions, to prevent or detect and correct misstatements on a timely basis. A *material weakness* is a deficiency or a combination of deficiencies in internal control, such that there is a reasonable possibility that a material misstatement of the entity's financial statements will not be prevented or detected and corrected on a timely basis. A *significant deficiency* is a deficiency, or a combination of deficiencies, in internal control that is less severe than a material weakness, yet important enough to merit attention by those charged with governance.

Our consideration of internal control over financial reporting was for the limited purpose described in the first paragraph of this section and was not designed to identify all deficiencies in internal control over financial reporting that might be significant deficiencies or material weaknesses, as defined above. We did not identify any deficiencies in internal control that we consider to be material weaknesses. However, we identified a deficiency in internal control over financial reporting, described in the accompanying schedule of findings and responses, that we consider to be a significant deficiency in internal control over financial reporting (item 2019-001).

### **Compliance and Other Matters**

As part of obtaining reasonable assurance about whether North Central Education Service District's financial statements are free of material misstatement, we performed tests of its compliance with certain provisions of laws, regulations, contracts, and grant agreements, noncompliance with which could have a direct and material effect on the determination of financial statement amounts. However, providing an opinion on compliance with those provisions was not an objective of our audit and, accordingly, we do not express such an opinion. The results of our tests disclosed an instance of noncompliance or other matter that is required to be reported under *Government Auditing Standards*.

### North Central Education Service District's Response to Findings

The District's response to the findings identified in our audit are described in the accompanying schedule of findings and responses. North Central Education Service District's response was not subjected to the auditing procedures applied in the audit of the financial statements and, accordingly, we express no opinion on it.

# **Purpose of this Report**

The purpose of this report is solely to describe the scope of our testing of internal control and compliance and the results of that testing, and not to provide an opinion on the effectiveness of the District's internal control or on compliance. This report is an integral part of an audit performed in accordance with *Government Auditing Standards* in considering the District's internal control and compliance. Accordingly, this communication is not suitable for any other purpose.

Accuity, LLC

Albany, Oregon December 10, 2019

# SCHEDULE OF FINDINGS AND RESPONSES

Finding Number	Finding
2019-001	The District lacks personnel with the ability to prepare financial statements in accordance with accounting principles generally accepted in the United States of America.
	Response
2019-001	Management concurs with the finding described above. Due to budgetary constraints, it is improbable that additional staff will be added to correct item 2019-001, but the District continually evaluates the monitoring and controls established to ensure risks are mitigated.